

Report on Civil Cases in the District Court of Western Australia 2008/09 to 2012/13

Table of Contents

| Civil Case Lodgments | 1 |
|---|----|
| Civil Writ (CIV) Register Lodgments | 2 |
| Originating Summons (CIVO) Register Lodgments | 3 |
| Appeal Register Lodgments | 4 |
| Civil Case Reactivations | 5 |
| Civil Case Finalisations | 6 |
| Civil Writ (CIV) Register Finalisations | 7 |
| Civil Case Finalisation Reasons | 8 |
| Civil Finalisations by Trial | 9 |
| Civil Documents Lodged | 10 |
| Appendix OneDefinitions | 12 |
| Appendix OneDefinitions continued | 13 |

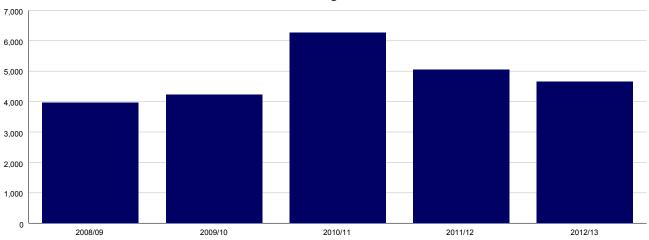
About this Report

The purpose of this report is to provide information about the work carried out by the District Court of Western Australia. A number of different statistics have been included that illustrate different aspects of the civil court process. Care must be taken in interpreting these statistics. It is NOT possible to compare one indicator with another as the methods of counting are not aligned.

Separate counting rules that best illustrate the work of the court are utilised for each statistic. Please read the counting rules on each page to help interpret the data.

Civil Case Lodgments

Civil Lodgments



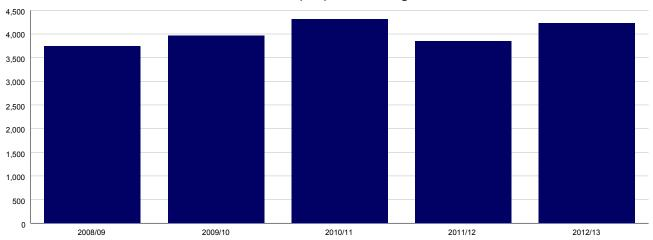
Civil Cases Lodged

| | 2008/09 | 2009/10 | 2010/11 | 2011/12 | 2012/13 | % Change 1 Year | % Change 5 Years |
|---|---------|---------|---------|---------|---------|-----------------|------------------|
| Appeal Criminal Injuries | 1 | 2 | | | | n/a | n/a |
| Appeals File | 79 | 115 | 105 | 99 | 121 | 22.2% | 53.2% |
| Australian Register of Judgements | 2 | 7 | 5 | | | n/a | n/a |
| Civil (Originating Summons) | 124 | 131 | 1,826 | 1,098 | 233 | -78.8% | 87.9% |
| Civil Cause (Writ Of Summons - Proceeding By Pleadings) | 3,746 | 3,966 | 4,322 | 3,855 | 4,229 | 9.7% | 12.9% |
| Criminal Property Confiscation Act | 13 | 3 | 1 | | | n/a | n/a |
| Proceeds of Crimes | 2 | 7 | 13 | 7 | 13 | n/a | n/a |
| Restraining Order | | 1 | | | 58 | n/a | n/a |
| Total | 3,967 | 4,232 | 6,272 | 5,059 | 4,654 | -8.0% | 17.3% |

- (a) These are the number of civil cases lodged in the District Court in Western Australia, broken down by case type.
- (b) The unit of measure is the number of new cases commenced in the court during the reporting period.
- (c) 'n/a' in the % Change column indicates that the calculation is 'not appropriate' given that the values of the columns in the table being compared are less than or equal to 10. Comparing values this low is statistically meaningless.
- (d) The large increase in the number of civil (originating summons) cases lodged in 2010/11 is attributed to court fines for ignoring a jury summons or for failing to obey the direction of a jury pool supervisor being transferred from the criminal division where it was recorded as a miscellaneous criminal matter, to the civil division where it was recorded as a civil (originating summons) matter. Simultaneously, the Court processed a backlog of such matters. In October 2011, an amendment to the legislation gave the Sheriff's Office the authority to issue infringements for these matters.

Civil Writ (CIV) Register Lodgments

Civil Writs (CIV) matters lodged



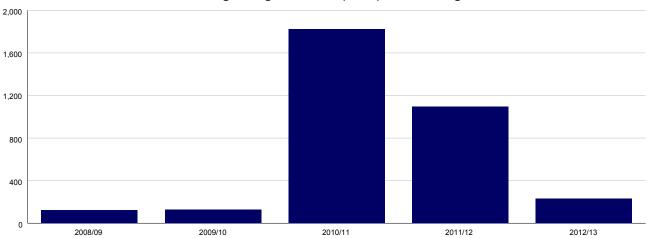
Civil Writ Cases Lodged

| Remedy Type | 2008/09 | 2009/10 | 2010/11 | 2011/12 | 2012/13 | % Change 1 Year | % Change 5 Years |
|---|---------|---------|---------|---------|---------|-----------------|------------------|
| Civil Debt Recovery | 505 | 318 | 845 | 549 | 820 | 49.4% | 62.4% |
| Compromise | | | 1 | | | n/a | n/a |
| Damages - Personal Injury - Ward of State | 57 | 41 | 12 | 6 | 9 | n/a | n/a |
| Damages General (Other) | 113 | 116 | 139 | 162 | 151 | -6.8% | 33.6% |
| Damages Medical Negligence | 88 | 91 | 69 | 96 | 104 | 8.3% | 18.2% |
| Damages Personal Injury - No Category | 601 | 829 | 925 | 580 | 631 | 8.8% | 5.0% |
| Damages Worker Injury | 706 | 893 | 929 | 841 | 1,076 | 27.9% | 52.4% |
| Damages for Motor Vehicle Accident | 1,293 | 1,270 | 1,075 | 1,229 | 1,155 | -6.0% | -10.7% |
| Damages for Occupiers Accident | 138 | 189 | 133 | 227 | 183 | -19.4% | 32.6% |
| Insurance Act | 3 | 4 | 1 | | | n/a | n/a |
| Professional Negligence | 4 | 6 | | | | n/a | n/a |
| Resolution of Commercial Claim | 238 | 208 | 193 | 165 | 100 | -39.4% | -58.0% |
| Section 6, Crown Suits Act | | 1 | | | | n/a | n/a |
| Total | 3,746 | 3,966 | 4,322 | 3,855 | 4,229 | 9.7% | 12.9% |

- (a) These are the number of civil cases lodged in District Court in Western Australia, broken down by case type.
- (b) The unit of measure is the number of new cases commenced in the court during the reporting period.
- (c) 'n/a' in the % Change column indicates that the calculation is 'not appropriate' given that the values of the columns in the table being compared are less than or equal to 10. Comparing values this low is statistically meaningless.

Originating Summons (CIVO) Register Lodgments

Civil Originating Summons (CIVO) matters lodged



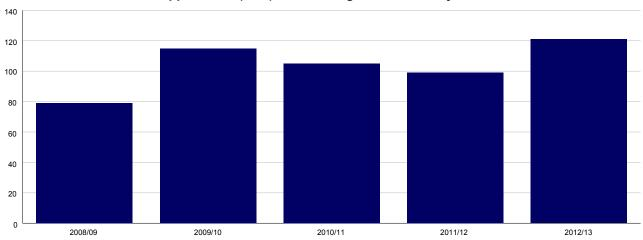
Civil Originating Summons Cases Lodged

| Remedy Type | 2008/09 | 2009/10 | 2010/11 | 2011/12 | 2012/13 | % Change 1 Year | % Change 5 Years |
|---|---------|---------|---------|---------|---------|-----------------|------------------|
| Bill of Costs | | | 1 | | | n/a | n/a |
| Civil Debt Recovery | | | 1 | | | n/a | n/a |
| Compensation/Restitution Order [Criminal Court] | 5 | 2 | 1 | | | n/a | n/a |
| Compromise | | | 24 | 31 | 10 | n/a | n/a |
| Infants Compromise | 26 | 19 | | | | n/a | n/a |
| Interpleader Relief | 4 | 2 | | | | n/a | n/a |
| Juries Act 1957 (Jury Fines) | | | 1,648 | 829 | | n/a | n/a |
| Leave to Bring Action Under Fatal Accidents Act 1959 | 1 | 2 | 2 | | | n/a | n/a |
| Non-Infants Compromise | 2 | 2 | | | | n/a | n/a |
| Order pursuant to Criminal Property Confiscation Act | 6 | 1 | | | | n/a | n/a |
| Order pursuant to Section 29(2) of Motor Vehicle Third Party Insurance Act | 31 | 29 | 12 | 11 | 9 | n/a | n/a |
| Order pursuant to Section 47A, Limitations Act | 6 | 10 | 10 | 3 | | n/a | n/a |
| Proceeds of Crime | 2 | | | 1 | | n/a | n/a |
| Prohibited Behaviour Order | | | | 1 | | n/a | n/a |
| Registration of Judgment/Order | 4 | 3 | 11 | 20 | 20 | 0.0% | n/a |
| Resolution of General Civil Application | 34 | 59 | 52 | 62 | 64 | 3.2% | 88.2% |
| Section 16, Community Protection (Offender Reporting) Act 2004 | | | 3 | 3 | 3 | n/a | n/a |
| Section 6, Crown Suits Act | 3 | 2 | 1 | | | n/a | n/a |
| Section 6, Spent Conviction Act 1988 | | | 9 | 21 | 18 | -14.3% | n/a |
| Section 63, District Court of WA Act | | | | 2 | 9 | n/a | n/a |
| Section 76, Road Traffic Act 1974 | | | 51 | 114 | 40 | -64.9% | n/a |
| Section 78, Road Traffic Act 1974 | | | | | 60 | n/a | n/a |
| Total | 124 | 131 | 1,826 | 1,098 | 233 | -78.8% | 87.9% |

- (a) These are the number of civil cases lodged in District Court in Western Australia, broken down by case type.
- (b) The unit of measure is the number of new cases commenced in the court during the reporting period.
- (c) 'n/a' in the % Change column indicates that the calculation is 'not appropriate' given that the values of the columns in the table being compared are less than or equal to 10. Comparing values this low is statistically meaningless.
- (d) The large increase in the number of civil (originating summons) cases lodged in 2010/11 is attributed to court fines for ignoring a jury summons or for failing to obey the direction of a jury pool supervisor being transferred from the criminal division where it was recorded as a miscellaneous criminal matter, to the civil division where it was recorded as a civil (originating summons) matter. Simultaneously, the Court processed a backlog of such matters. In October 2011, an amendment to the legislation gave the Sheriff's Office the authority to issue infringements for these matters.

Appeal Register Lodgments

Appeals File (APP) matters lodged in the last 2 years



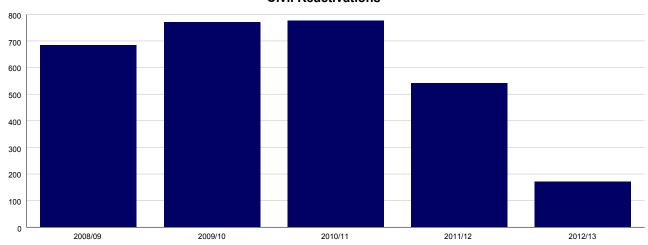
Civil Appeal Cases Lodged

| Remedy Type | 2008/09 | 2009/10 | 2010/11 | 2011/12 | 2012/13 | % Change 1 Year | % Change 5 Years |
|---|---------|---------|---------|---------|---------|-----------------|------------------|
| Appeal from Commercial Tribunal | 1 | | | | | n/a | n/a |
| Appeal from Criminal Injuries Compensation | 37 | 37 | 32 | 27 | 36 | 33.3% | -2.7% |
| Appeal from Magistrates Court | 41 | 78 | 73 | 62 | 68 | 9.7% | 65.9% |
| Appeal under the Workers Compensation and Injury Management Act | | | | 10 | 17 | n/a | n/a |
| Total | 79 | 115 | 105 | 99 | 121 | 22.2% | 53.2% |

- (a) These are the number of civil cases lodged in District Court in Western Australia, broken down by case type.
- (b) The unit of measure is the number of new cases commenced in the court during the reporting period.
- (c) 'n/a' in the % Change column indicates that the calculation is 'not appropriate' given that the values of the columns in the table being compared are less than or equal to 10. Comparing values this low is statistically meaningless.

Civil Case Reactivations

Civil Reactivations



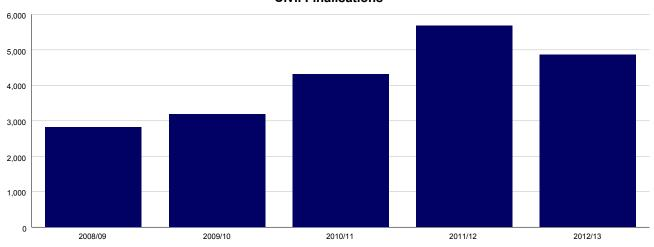
Civil Cases Reactivated

| | 2008/09 | 2009/10 | 2010/11 | 2011/12 | 2012/13 | % Change 1 Year | % Change 5 Years |
|---|---------|---------|---------|---------|---------|-----------------|------------------|
| Appeals File | 10 | 12 | 1 | | | n/a | n/a |
| Australian Register of Judgements | | 1 | | | | n/a | n/a |
| Civil (Originating Summons) | 2 | 2 | 18 | 1 | 1 | n/a | n/a |
| Civil Cause (Writ Of Summons - Proceeding By Pleadings) | 671 | 757 | 756 | 541 | 171 | -68.4% | -74.5% |
| Criminal Property Confiscation Act | 1 | | | | | n/a | n/a |
| Proceeds of Crimes | | | 1 | | | n/a | n/a |
| Total | 684 | 772 | 776 | 542 | 172 | -68.3% | -74.9% |

- (a) These are the number of civil cases reactivated after becoming inactive in the District Court in Western Australia, broken down by case type.
- (b) The unit of measure is the number of new cases commenced in the court during the reporting period.
- (c) 'n/a' in the % Change column indicates that the calculation is 'not appropriate' given that the values of the columns in the table being compared are less than or equal to 10. Comparing values this low is statistically meaningless.

Civil Case Finalisations

Civil Finalisations



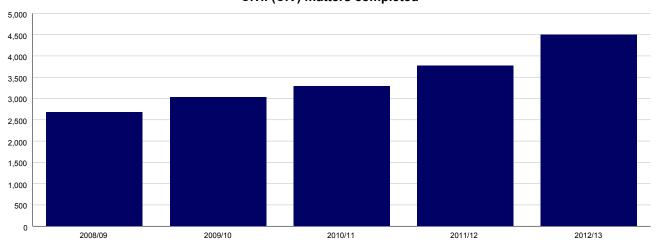
Civil Case Finalisations

| Register | 2008/09 | 2009/10 | 2010/11 | 2011/12 | 2012/13 | % Change 1 Year | % Change 5 Years |
|---|---------|---------|---------|---------|---------|-----------------|------------------|
| Appeal Criminal Injuries | | 1 | | | | n/a | n/a |
| Appeals File | 64 | 77 | 90 | 150 | 116 | -22.7% | 81.2% |
| Civil (Originating Summons) | 65 | 72 | 920 | 1,742 | 187 | -89.3% | 187.7% |
| Civil Cause (Writ Of Summons - Proceeding By Pleadings) | 2,687 | 3,033 | 3,299 | 3,772 | 4,498 | 19.2% | 67.4% |
| Criminal Property Confiscation Act | 2 | 6 | 5 | 1 | 1 | n/a | n/a |
| Proceeds of Crimes | 2 | 2 | 5 | 13 | 7 | n/a | n/a |
| Restraining Order | | | | | 53 | n/a | n/a |
| Total | 2,820 | 3,191 | 4,319 | 5,678 | 4,862 | -14.4% | 72.4% |

- (a) These are the number of civil cases finalised in the District Court in Western Australia, broken down by case type.
- (b) 'n/a' in the % Change column indicates that the calculation is 'not appropriate' given that the values of the columns in the table being compared are less than or equal to 10. Comparing values this low is statistically meaningless.
- (c) The large increase in the number of civil (originating summons) cases lodged in 2010/11 is attributed to court fines for ignoring a jury summons or for failing to obey the direction of a jury pool supervisor being transferred from the criminal division where it was recorded as a miscellaneous criminal matter, to the civil division where it was recorded as a civil (originating summons) matter. Simultaneously, the Court processed a backlog of such matters. In October 2011, an amendment to the legislation gave the Sheriff's Office the authority to issue infringements for these matters.

Civil Writ (CIV) Register Finalisations

Civil (CIV) matters completed



Civil Writ Cases Completed

| Remedy Type | 2008/09 | 2009/10 | 2010/11 | 2011/12 | 2012/13 | % Change 1 Year | % Change 5 Years |
|---|---------|---------|---------|---------|---------|-----------------|------------------|
| Civil Debt Recovery | 302 | 200 | 402 | 556 | 771 | 38.7% | 155.3% |
| Compromise | | | | 1 | | n/a | n/a |
| Damages - Personal Injury - Ward of State | 11 | 23 | 10 | 8 | 7 | n/a | n/a |
| Damages General | 9 | 4 | 2 | | | n/a | n/a |
| Damages General (Other) | 98 | 90 | 83 | 117 | 148 | 26.5% | 51.0% |
| Damages General (Personal Inj) | 22 | 6 | 7 | 1 | 1 | n/a | n/a |
| Damages Medical Negligence | 33 | 34 | 38 | 71 | 99 | 39.4% | 200.0% |
| Damages Personal Injury - No Category | 337 | 555 | 634 | 681 | 723 | 6.2% | 114.5% |
| Damages Worker Injury | 597 | 778 | 850 | 888 | 1,106 | 24.5% | 85.3% |
| Damages for Industrial Accident | 6 | 4 | | 2 | 1 | n/a | n/a |
| Damages for Motor Vehicle Accident | 982 | 1,065 | 1,000 | 1,089 | 1,244 | 14.2% | 26.7% |
| Damages for Occupiers Accident | 108 | 117 | 127 | 176 | 233 | 32.4% | 115.7% |
| Insurance Act | 2 | 5 | | 1 | | n/a | n/a |
| Leave to Bring Action Under Fatal Accidents Act 1959 | 1 | | 1 | | | n/a | n/a |
| Professional Negligence | 9 | 3 | 6 | 2 | 2 | n/a | n/a |
| Resolution of Commercial Claim | 166 | 147 | 136 | 178 | 163 | -8.4% | -1.8% |
| Resolution of General Civil Application | 1 | | | | | n/a | n/a |
| Resolution of General Civil Claim | 3 | 2 | 3 | | | n/a | n/a |
| Section 6, Crown Suits Act | | | | 1 | | n/a | n/a |
| Total | 2,687 | 3,033 | 3,299 | 3,772 | 4,498 | 19.2% | 67.4% |

Counting Rules:

(a) These are the number of civil cases completed in the District Court in Western Australia, broken down by case type.

(b) 'n/a' in the % Change column indicates that the calculation is 'not appropriate' given that the values of the columns in the table being compared are less than or equal to 10. Comparing values this low is statistically meaningless.

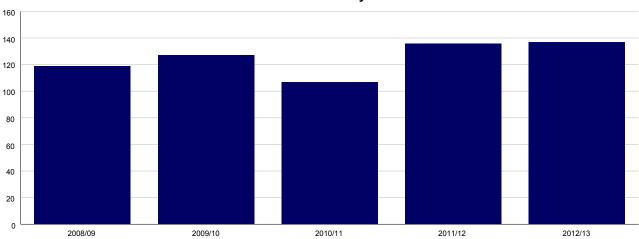
Civil Case Finalisation Reasons

| Completion Reason Group | 2008/09 | 2009/10 | 2010/11 | 2011/12 | 2012/13 | % Change 1 Year | % Change 5 Years |
|--|---------|---------|---------|---------|---------|-----------------|------------------|
| Action Consolidated | 4 | 8 | 8 | 20 | 18 | -10.0% | N/A |
| Appeal Finalised | 39 | 46 | 60 | 91 | 45 | -50.5% | 15.4% |
| CIVO Application Finalised | 29 | 26 | 833 | 1,524 | 150 | -90.2% | 417.2% |
| Cancelled | | 1 | | | 2 | N/A | N/A |
| Consent Judgement | 1,486 | 2,370 | 1,926 | 1,936 | 2,378 | 22.8% | 60.0% |
| Conviction | | | | 1 | | N/A | N/A |
| Discontinued | 208 | 216 | 201 | 238 | 312 | 31.1% | 50.0% |
| Dismissed | 92 | 46 | 3 | 1 | 2 | N/A | N/A |
| Due to Case Management | | | | 301 | 549 | 82.4% | N/A |
| Final Restraining Order | | | | | 52 | N/A | N/A |
| Finalised by Order | 24 | 32 | 122 | 190 | 148 | -22.1% | 516.7% |
| Judgment after trial | 35 | 33 | | | | N/A | N/A |
| Judgment, default of appearance | 199 | 84 | 267 | 268 | 292 | 9.0% | 46.7% |
| Judgment, default of defence | 23 | 16 | 52 | 58 | 45 | -22.4% | 95.7% |
| No Further Action Required | | | 1 | 4 | 3 | N/A | N/A |
| Order for compromise | 48 | 66 | 63 | 93 | 87 | -6.5% | 81.2% |
| Other | 1 | 1 | | 1 | | N/A | N/A |
| Party in external administration | | 3 | 2 | 2 | 19 | N/A | N/A |
| Remitted to Another Court | 26 | 17 | 10 | 129 | 14 | -89.1% | -46.2% |
| Sentenced | | | | | 1 | N/A | N/A |
| Settled Following Pre-Trial Conference | 601 | 224 | 771 | 820 | 745 | -9.1% | 24.0% |
| Transferred to another DC | 5 | 2 | | | | N/A | N/A |
| | | | | 1 | | N/A | N/A |
| Total | 2,820 | 3,191 | 4,319 | 5,678 | 4,862 | -14.4% | 72.4% |

- (a) These are the number of civil cases finalised in the District Court in Western Australia, broken down by completion reason.
- (b) 'n/a' in the % Change column indicates that the calculation is 'not appropriate' given that the values of the columns in the table being compared are less than or equal to 10. Comparing values this low is statistically meaningless.

Civil Finalisations by Trial

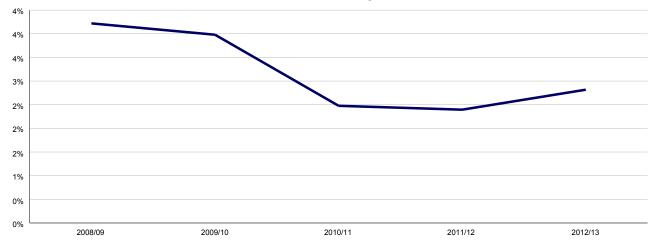
Civil Finalisations by Trial



Civil Trial Finalisations

| | 2008/09 | 2009/10 | 2010/11 | 2011/12 | 2012/13 | % Change 1 Year | % Change 5 Years |
|-----------------------------|---------|---------|---------|---------|---------|-----------------|------------------|
| Finalised Without Trial | 2,701 | 3,064 | 4,212 | 5,542 | 4,725 | -14.7% | 74.9% |
| Finalised by Trial | 119 | 127 | 107 | 136 | 137 | 0.7% | 15.1% |
| Total | 2,820 | 3,191 | 4,319 | 5,678 | 4,862 | -14.4% | 72.4% |
| Per cent finalised by trial | 4.2% | 4.0% | 2.5% | 2.4% | 2.8% | 17.6% | -33.2% |

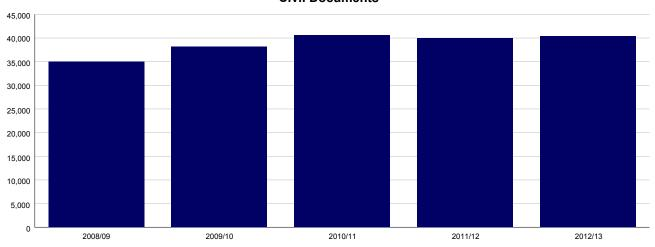




- (a) These are the number of civil cases which were finalised in the District Court in Western Australia, broken down by whether a trial proceeded or not for the matter.
- (b) 'n/a' in the % Change column indicates that the calculation is 'not appropriate' given that the values of the columns in the table being compared are less than or equal to 10. Comparing values this low is statistically meaningless.

Civil Documents Lodged

Civil Documents



Civil Documents Lodged

| Document Type | 2008/09 | 2009/10 | 2010/11 | 2011/12 | 2012/13 | % Change 1 Year | % Change 5 Years |
|---|---------|---------|---------|---------|---------|-----------------|------------------|
| Additional Party Notice - further parties to a matter | 88 | 78 | 101 | 70 | 73 | 4.3% | -17.0% |
| Affidavit | 3,974 | 3,739 | 4,025 | 4,311 | 4,332 | 0.5% | 9.0% |
| Amended | 1,114 | 1,089 | 1,285 | 1,659 | 1,550 | -6.6% | 39.1% |
| Answers to | 320 | 322 | 332 | 352 | 324 | -8.0% | 1.2% |
| Appeal Book | 5 | 10 | 7 | 12 | 14 | 16.7% | n/a |
| Application for Removal of Life Disqualification under the Road Traffic Act s78 | | | | | 60 | n/a | n/a |
| Application for an Extraordinary Licence under the Road traffic Act s76 | | | 3 | 3 | 2 | n/a | n/a |
| Application for an order under Spent Convictions Act s6 | | | 2 | 6 | 16 | n/a | n/a |
| Application to Cancel a Restraining Order | | | | | 1 | n/a | n/a |
| Application to Remit Fees | 47 | 61 | 129 | 195 | 98 | -49.7% | 108.5% |
| Application to Vary a Restraining Order | | | | | 1 | n/a | n/a |
| Arrest Warrant - Originating | | | | 4 | 12 | n/a | n/a |
| Bill of Costs | 94 | 110 | 107 | 114 | 91 | -20.2% | -3.2% |
| Book | 112 | 106 | 135 | 98 | 93 | -5.1% | -17.0% |
| Certificate | 484 | 504 | 500 | 488 | 592 | 21.3% | 22.3% |
| Certificate of Judgement | 2 | 7 | 7 | 1 | 1 | n/a | n/a |
| Chamber Summons/Application | 1,815 | 2,023 | 2,154 | 2,379 | 2,543 | 6.9% | 40.1% |
| Chronology of relevant events | 23 | 31 | 21 | 25 | 25 | 0.0% | 8.7% |
| Civil Judgement Enforcement Act Document | 40 | 33 | 30 | 67 | 72 | 7.5% | 80.0% |
| Concurrent Writ of Summons | 3 | 7 | 3 | 2 | | n/a | n/a |
| Consent Orders | 4,410 | 5,660 | 5,036 | 5,744 | 6,707 | 16.8% | 52.1% |
| Consent Other | 79 | 82 | 105 | 82 | 71 | -13.4% | -10.1% |
| Counterclaim | 2 | 2 | 1 | 6 | 2 | n/a | n/a |
| Declaration of Small Business | 120 | 116 | 144 | 164 | 120 | -26.8% | 0.0% |
| Deed | | | 1 | | | n/a | n/a |
| Default Judgement | 61 | 73 | 18 | 45 | 29 | -35.6% | -52.5% |
| Defence | 2,086 | 2,270 | 2,228 | 2,232 | 2,100 | -5.9% | 0.7% |
| Defence and Counterclaim | 107 | 127 | 118 | 125 | 119 | -4.8% | 11.2% |
| Entry for Trial | 1,375 | 1,456 | 1,429 | 1,563 | 1,409 | -9.9% | 2.5% |
| Entry of Appeal for Hearing | 39 | 71 | 75 | 8 | | n/a | n/a |
| Expert Reports | 250 | 183 | 180 | 152 | 185 | 21.7% | -26.0% |
| Form 1 - Application | | | | | 3 | n/a | n/a |
| Form 6 - Civil Judgement Enforcement Act | 122 | 142 | 140 | 149 | 149 | 0.0% | 22.1% |
| Further Re-Amend | 31 | 23 | 1 | | 2 | n/a | n/a |
| Further and Better Particulars of Pleadings | 103 | 99 | 123 | 116 | 76 | -34.5% | -26.2% |
| Interrogatories | 16 | 10 | 26 | 60 | 53 | -11.7% | 231.2% |
| Judgement After | 358 | 225 | 442 | 447 | 439 | -1.8% | 22.6% |
| List of Authorities | 260 | 236 | 212 | 224 | 174 | -22.3% | -33.1% |
| List of Documents | 250 | 345 | 301 | 300 | 323 | 7.7% | 29.2% |
| List of Records & Objects to be tendered at Trial | 69 | 54 | 57 | 11 | 4 | n/a | n/a |

Civil Documents Lodged

Civil Documents Lodged

| Document Type | 2008/09 | 2009/10 | 2010/11 | 2011/12 | 2012/13 | % Change 1 Year | % Change 5 Years |
|--|---------|---------|---------|---------|---------|-----------------|------------------|
| List of Witnesses | 155 | 141 | 140 | 135 | 110 | -18.5% | -29.0% |
| Memorandum | 158 | 111 | 87 | 56 | 72 | 28.6% | -54.4% |
| Memorandum of Appearance | 3,558 | 4,240 | 4,384 | 3,947 | 4,145 | 5.0% | 16.5% |
| Memorandum pursuant to Order 59 Rule 9 | 90 | 76 | 96 | 134 | 114 | -14.9% | 26.7% |
| Minute of | 1,070 | 1,260 | 1,761 | 1,093 | 1,045 | -4.4% | -2.3% |
| Notice of | 1,029 | 1,729 | 1,852 | 1,723 | 1,985 | 15.2% | 92.9% |
| Notice of Appeal (Registrar's Decision) | 50 | 48 | 39 | 72 | 67 | -6.9% | 34.0% |
| Notice of Appeal Criminal Injuries Compensation Criminal Injury Regulations | 2 | 2 | | | | n/a | n/a |
| Notice of Appeal DC | 78 | 119 | 111 | 101 | 123 | 21.8% | 57.7% |
| Notice of Appointment to Hear Originating Summons/Motion | 38 | 42 | 35 | 30 | 26 | -13.3% | -31.6% |
| Notice of Contribution/Indemnity | 60 | 52 | 83 | 79 | 160 | 102.5% | 166.7% |
| Notice of Cross Appeal DC | 2 | | | 1 | | n/a | n/a |
| Notice of Daily Hearing Fee | 265 | 253 | 239 | 251 | 221 | -12.0% | -16.6% |
| Notice of Discontinuance | 200 | 226 | 259 | 286 | 391 | 36.7% | 95.5% |
| Notice of Intention to Act in Person | 39 | 48 | 70 | 41 | 50 | 22.0% | 28.2% |
| Notice of Intention to Appear | 54 | 68 | 70 | 48 | 77 | 60.4% | 42.6% |
| Notice of Intention to Proceed | 12 | 13 | 1 | | | n/a | n/a |
| Notice of Intention to be Heard | 3 | 5 | | | | n/a | n/a |
| Order | 772 | 698 | 637 | 793 | 948 | 19.5% | 22.8% |
| Originating Summons/Motion | 128 | 138 | 175 | 250 | 141 | -43.6% | 10.2% |
| Other Document | 138 | 171 | 114 | 26 | 38 | 46.2% | -72.5% |
| Papers for the Judge | 966 | 632 | 204 | 79 | 77 | -2.5% | -92.0% |
| Particulars of | 245 | 564 | 1,134 | 1,200 | 1,249 | 4.1% | 409.8% |
| Registration of Judgement | 9 | 6 | 11 | 19 | 21 | 10.5% | n/a |
| Reply | 184 | 198 | 200 | 222 | 189 | -14.9% | 2.7% |
| Request for | 283 | 282 | 294 | 326 | 273 | -16.3% | -3.5% |
| Schedule of Damages | 1,559 | 1,208 | 604 | 560 | 364 | -35.0% | -76.7% |
| Scott Schedule | 3 | 23 | 10 | 2 | 4 | n/a | n/a |
| Statement of Claim | 1,379 | 1,528 | 1,598 | 1,596 | 1,463 | -8.3% | 6.1% |
| Submissions | 806 | 922 | 834 | 831 | 835 | 0.5% | 3.6% |
| Subpoena Returnable Prior to Trial | 1 | 2 | 1 | 17 | 11 | -35.3% | n/a |
| Subpoena Returnable at Trial | | | | 9 | 3 | n/a | n/a |
| Substituted | 50 | 49 | 67 | 82 | 77 | -6.1% | 54.0% |
| Summons (No Fee) | | | 1,659 | 835 | | n/a | n/a |
| Writ of Summons | 3,754 | 4,011 | 4,376 | 3,915 | 4,269 | 9.0% | 13.7% |
| Total | 34,999 | 38,159 | 40,623 | 39,973 | 40,413 | 1.1% | 15.5% |

⁽a) These are the number of civil documents lodged in the District Court in Western Australia, broken down by document type.

⁽b) 'n/a' in the % Change column indicates that the calculation is 'not appropriate' given that the values of the columns in the table being compared are less than or equal to 10. Comparing values this low is statistically meaningless.

Appendix One--Definitions

The following are definitions of case types and remedy types that are used within the District Court.

Case Types

Matters lodged within the District Court are classified by case type. The following definitions specify the differences between the case types used.

Appeal Criminal Injuries

When a decision has been made to compensate a victim for injuries suffered as a consequence of an offence, and the victim is not satisfied with the decision of the assessor of the amount of compensation allocated, it is then appealed.

Appeals File

A file that has been created in the current court as a result of an appeal to an order or judgement made in a lesser court. If the appelant feels the decision was unjust and wishes to have that matter reviewed, they file an appeal.

Australian Register of Judgements

Refers to the enforcement of judgements that were given at a different court interstate. For the judgement to be enforced in this state, it must first be registered with the court that has the jurisdiction to enforce such a judgement.

Civil (Originating Summons)

Civil proceedings between parties that are not commenced by writ are commenced by originating summons. Originating summons refers to matter where the facts of the case are agreed, but the Judge must decide in the meaning of a particular law.

Civil Cause (Writ of Summons - Proceeded by Pleadings)

A civil action that has commenced by an issue of a Writ of Summons. these are actions in which damages (monetary compensation) are sought. A writ is the form used for issues of factual disputes to be determined in open court.

Legal Profession Act Bills of Cost

An application to a court to determine the costs to be paid at the completion of an action. The bill is itemised and all of the costs that the party feels are owing are listed in the bill for the taxing officer to determine.

Proceeds of Crime

Proceeds of crime are assets that have been obtained unlawfully. Individuals who have unexplained wealth can be court ordered to provide evidence on how they gained their assets. The responsibility of proving the property was lawfully obtained is of the respondent, and unexplained wealth may be confiscated and forfeited to the state.

Proceeds of Crime Act 2002

The act which regulates the tracking, restraining and confiscation of proceeds of crime and also regulates how the funds can be returned to the Australian community to alleviate the effects of crime in Australia.

Workers Compensation Section 93

The section of the Workers Compansation Act that deals with remedies against non-employers. This is for instances where someone other than the employer should be responsible and the employer in this instance was not legally responsible or negligent.

Remedy Types

Within each case type, matters lodged within the District Court are also classified by remedy type. The following definitions specify the differences between the remedy types used.

Appeal from Magistrates Court

The Appellant disagrees with the Magistrates Decision and had the right to appeal the decision in the District Court.

Appeal from Commercial Tribunal

Appealing the decision from the State Administrative Tribunal (SAT).

Appeal from Criminal Injuries Compensation

Appealing the result of the criminal compensation.

Appeal from Real Estate & Buisness Agents Superannuation Board

Appealing a decision with Western Australia Electoral Commission (WEAC).

Appeal from Other Jurisdiction

An appeal moved to a different court, not necessarily a higher court.

Bills of Costs

An application to a court to determine the costs to be paid at the completion of an action

Civil Debt Recovery

A civil action claiming a specified monetary amount.

Compensation/Restitution Order (Criminal Court)

The Sentencing Act 1995 allows for the making of a compensation/restitution order in favour of a victim of crime. The person can enforce the order by lodging it at a court as a judgement.

Compromise

Both parties come to a compromise, generally all parties agree to terms and conditions.

Damages General

A civil claim to get to obtain fund back from another party or to have payment made to themselves.

Damages General (Other)

Any claim that is for damages.

Damages General (Personal Injury)

A civil claim to get compensation from being injured at work sites, car accidents, ext.

Damages Medical Negligence

Damages Claims against Medical Practitioners and prospective health care providers and services.

Damages Personal Injury – no category

Claims for personal injuries generally for damages.

Damages Personal Injury – Ward of State

People in care of the state usually under the age of 18. Who are claiming damages for personal injuries.

Appendix One--Definitions continued

Remedy Types continued

Damages Worker Injury

Claims against employers for injuries that occur in course of employment.

Damages for Industrial Accident

Claims for damages (monetary) in relation to unexpected injuries/harm that have taken place in an industrial setting

Damages for Motor Vehicle Accident

Claims for damages or injuries that have occurred in motor vehicle accidents.

Damages for Occupiers Accident

Claims for damages occurred in places of business in which the claimant is not an employee or contractor.

Infants Compromise

A person under the age of 18 is deemed an infant. An action may be 'compromised'. This means the parties agree to the cause of action and, subject to the opinion of a senior legal practitioner, the amount of damages.

Insurance Act

A claim under the Insurance Act (Commonwealth) is to protect the interests of policyholders and prospective policyholders under insurance policies (issued by general insurers and Lloyd's underwriters). A claim may be made if a policyholder has a valid claim and the Insurance Company may be insolvent.

Interpleader Relief

An application for interpleader relief is made when an applicant has or will be sued by 2 or more parties over a liability that both are making adverse claims over

Leave to Bring Action Under Fatal Accidents Act 1959

The Fatal Accidents Act allows an action to compensate the families of persons killed by accident, where, if the deceased had no died, the deceased could have brought an action against that person in damages. Under the Act, a person is liable for damages where the cause of death is by a wrongful act, neglect or default of that person. Leave is required if the action is commenced more than 3 years after death: Limitations Act 2005.

Leave to Commence per S93D (4) Workers Compensation & Rehabilitation Act 1981

Leave to commence common-law proceedings.

Non - Infants Compromise

An application to approve a compromise by a person under a disability.

Order pursuant to Corporations Law

An order made under Corporations law which specifically applies to corporations/companies which have a legal their own set of legal rights and responsibilities.

Order Pursuant to Criminal Property Confiscation Act

An order for the confiscation (in certain circumstances) of property acquired as a result of criminal activity and property used for criminal activity.

Order pursuant to Section 29 (2) of Motor Vehicle Third Party Insurance Act

Order requiring a person who has made a claim to commence proceedings.

Order pursuant to Section 47A, Limitations Act

An extension of time to commence proceedings against the Crown.

Proceeds of Crime Act

An application for the forfeiture of the proceeds of a crime.

Professional Negligence

An action against a professional who has breached the duty owed to a person by acting negligently. For health professionals, refers to 'Damages, Medical Negligence' remedy type. See also s5PA Civil Liabilities Act 2002.

Registration of Judgement

An application to register a judgement from another jurisdiction.

Registration of Judgement/Order

An application to register a judgement or order from another jurisdiction.

Resolution of General Civil Application

A general civil application is an action in damages between non-commercial parties. Refer now to remedy type 'Damages' and the several categories.

Resolution of Commercial Claim

A commercial claim is a claim that does not involve a claim for personal damages (injury in a motor vehicle, workers compensation or physical injury to a person generally). Typically, it is a claim for a breach of contract.

Section 6, Crown Suits Act 1947

The Crown Suits Act allows the Crown to sue, and be sued, in any Court or otherwise competent jurisdiction in the same manner as a person. Section 6 is repealed. It dealt with applications for leave to commence action in a Court at any time before the expiration of 6 years from the date on which the cause of action required.

Section 6, Spent Conviction Act 1988

An application to declare a conviction spent.

Section 16, Community Protection (Offender Reporting) Act 2004

Fixing a date the hearing of an application form a controlling order against a sexual offender.

Section 56, Juries Act 1957

Rights of jury members in regards to their employers.

Section 76 or 78, Road Traffic Act 1974

An application for an extraordinary licenceRoad Traffic Act 1974, section 76 (1).

As well as our FOI and annual reporting responsibilities, the Department has now committed to regularly publishing a wide range of statistics relating to the operation of its various business areas.

The Department receives requests from media outlets on a daily basis for customised statistics, which may be beyond the scope of this statistics package.

All media requests for customised figures are considered individually and the Department will generally supply such information only where the

- · information is stored in a way that it is easily retrievable; and
- · amount of work required to compile and supply customised information is not unreasonable.