

Report on Civil Cases in the Magistrates Court of Western Australia 2012/13 to 2016/17

Table of Contents

| Civil Applications Lodged | 1 |
|--|----|
| Consumer Trader Claim Applications Lodged | 2 |
| Extraordinary Driver's Licence Applications Lodged | 3 |
| General Applications Lodged | 4 |
| General Procedure Claim Applications Lodged | 5 |
| Minor Cases Claim Applications Lodged | 6 |
| Residential Tenancy Applications Lodged | 7 |
| Restraining Order Applications Lodged | 8 |
| Civil Applications Finalised | 9 |
| Civil Finalisations by Trial | 10 |
| Civil Documents Lodged | 11 |
| Appendix OneDefinitions | 12 |

About this Report

The Department has committed to regularly publishing a wide range of statistics relating to the operation of its various business areas.

The purpose of this report is to provide information about the work carried out by the Magistrates Court of Western Australia. A number of different statistics have been included that illustrate different aspects of the civil court process. Care must be taken in interpreting these statistics. It is NOT possible to compare one indicator with another as the methods of counting are not aligned.

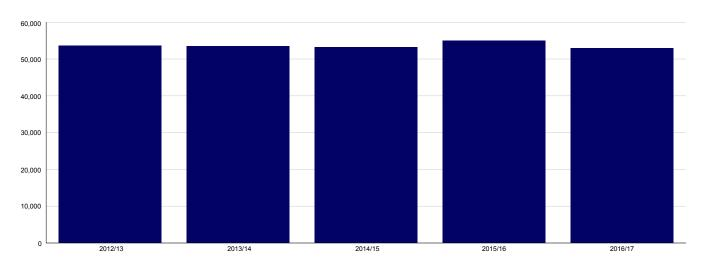
Separate counting rules that best illustrate the work of the court is utilised for each statistic. Please read the counting rules on each page to help interpret the data.

Requests for additional data:

The Department regularly receives requests from media outlets for customised statistics. All requests for customised figures are considered on a case by case basis. The Department will generally supply such information only where the:

- information is stored in a way that it is easily retrievable; and
- amount of work required to compile and supply customised information is reasonable.

Civil Applications Lodged

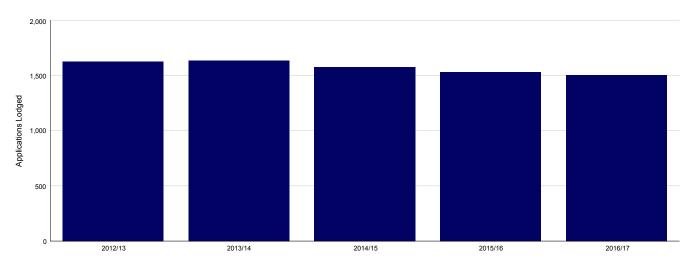


Civil Applications Lodged

| Matter Type | 2012/13 | 2013/14 | 2014/15 | 2015/16 | 2016/17 | % Change 1 Year | % Change 5 Years |
|--|---------|---------|---------|---------|---------|--------------------|---------------------|
| Application for cancellation of enforcement warrant | | 44 | 3 | 10 | | n/a | n/a |
| Application for decision on whether information in seized record is privileged | | 2 | | | | n/a | n/a |
| Auctioneer's Licence | 328 | 227 | 64 | 79 | 67 | -15.2% | -79.6% |
| Consumer/Trader Claim | 1,629 | 1,637 | 1,577 | 1,533 | 1,507 | -1.7% | -7.5% |
| Criminal Profits Confiscation Act | 99 | 65 | 67 | 66 | 83 | 25.8% | -16.2% |
| Disposal of Uncollected Goods | 16 | 30 | 25 | 31 | 33 | 6.5% | 106.2% |
| Extraordinary Driver's Licence | 3,436 | 2,976 | 2,642 | 2,532 | 2,140 | -15.5% | -37.7% |
| General Application | 248 | 232 | 233 | 205 | 202 | -1.5% | -18.5% |
| General Procedure Claim | 15,663 | 15,799 | 14,828 | 14,677 | 13,379 | -8.8% | -14.6% |
| Minor Cases Procedure Claim | 5,725 | 5,654 | 6,078 | 4,991 | 4,768 | -4.5% | -16.7% |
| Prohibited Behaviour Order | 88 | 72 | 1 | 32 | 20 | -37.5% | -77.3% |
| Recovery Of Possession Of Land | 45 | 36 | 33 | 31 | 28 | -9.7% | -37.8% |
| Registration Of Orders | 538 | 566 | 539 | 515 | 404 | -21.6% | -24.9% |
| Residential Tenancies | 13,035 | 12,869 | 13,801 | 16,026 | 16,481 | 2.8% | 26.4% |
| Restraining Of Goods/Property Order | 3 | 2 | 8 | 1 | 1 | n/a | n/a |
| Restraining Order | 12,846 | 13,342 | 13,482 | 14,437 | 13,938 | -3.5% | 8.5% |
| Restraint Of Debtors Action | 2 | 4 | 8 | 1 | 1 | n/a | n/a |
| Revocation of Disqualification Notice | 11 | 8 | 2 | 1 | 6 | n/a | n/a |
| Set Aside Licence Suspension | | 5 | 8 | | 8 | n/a | n/a |
| Trans-Tasman Act Judgements | | | | 1 | 2 | n/a | n/a |
| Under Age Marriage | 2 | 3 | | 1 | 2 | n/a | n/a |
| Total | 53,714 | 53,573 | 53,399 | 55,170 | 53,070 | -3.8% | -1.2% |

- (a) These are the number of civil applications lodged in the Magistrates Court of Western Australia, by case type.
- (b) The unit of measure is the number of new cases commenced in the court during the reporting period.
- (c) If 'n/a' is present in the % Change column, the values of the columns in the table being compared are less than or equal to 10. It is not appropriate to make statistical comparisons for variables with values this low.

Consumer Trader Claim Applications Lodged

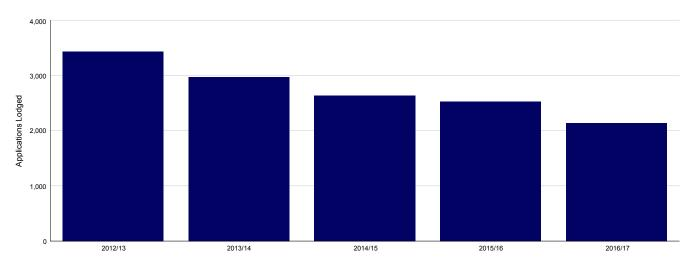


Consumer Trader Claim Applications Lodged

| Remedy Type | 2012/13 | 2013/14 | 2014/15 | 2015/16 | 2016/17 | % Change 1 Year | % Change 5 Years |
|---|---------|---------|---------|---------|---------|--------------------|---------------------|
| 01. Sale of Goods & Services | 2 | | | | 1 | n/a | n/a |
| 04. Breach of Contract | | | | 2 | | n/a | n/a |
| The Payment of an Amount of Money | 1,402 | 1,376 | 1,331 | 1,291 | 1,283 | -0.6% | -8.5% |
| The Performance of Work | 60 | 51 | 50 | 59 | 43 | -27.1% | -28.3% |
| The Providing of Services | 72 | 94 | 93 | 89 | 83 | -6.7% | 15.3% |
| The Relief from Payment of an Amount of Money | 32 | 45 | 33 | 29 | 22 | -24.1% | -31.2% |
| The Replacement of Goods | 33 | 40 | 32 | 40 | 36 | -10.0% | 9.1% |
| The Return of Goods | 28 | 31 | 38 | 23 | 39 | 69.6% | 39.3% |
| Total | 1,629 | 1,637 | 1,577 | 1,533 | 1,507 | -1.7% | -7.5% |

- (a) These are the number of consumer/trader applications lodged in the Magistrates Court of Western Australia, by remedy type.
- (b) The unit of measure is the number of new cases commenced in the court during the reporting period.
- (c) If 'n/a' is present in the % Change column, the values of the columns in the table being compared are less than or equal to 10. It is not appropriate to make statistical comparisons for variables with values this low.

Extraordinary Driver's Licence Applications Lodged

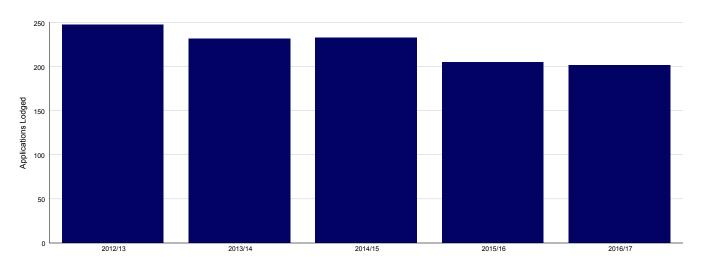


Extraordinary Driver's Licence Applications Lodged

| Initiating Document Type | 2012/13 | 2013/14 | 2014/15 | 2015/16 | 2016/17 | % Change 1 Year | % Change 5 Years |
|---|---------|---------|---------|---------|---------|--------------------|---------------------|
| Application to Vary an Extraordinary Driver's Licence | 1 | | | | | n/a | n/a |
| Extraordinary Driver's Licence Application Form 5 | 3,435 | 2,974 | 2,641 | 2,531 | 2,140 | -15.4% | -37.7% |
| Inactive Notice | | | | 1 | | n/a | n/a |
| Order | | 2 | 1 | | | n/a | n/a |
| Total | 3,436 | 2,976 | 2,642 | 2,532 | 2,140 | -15.5% | -37.7% |

- (a) These are the number of extraordinary driver's licence applications lodged in the Magistrates Court of Western Australia, by initiating document type.
- (b) The unit of measure is the number of new cases commenced in the court during the reporting period.
- (c) If 'n/a' is present in the % Change column, the values of the columns in the table being compared are less than or equal to 10. It is not appropriate to make statistical comparisons for variables with values this low.

General Applications Lodged

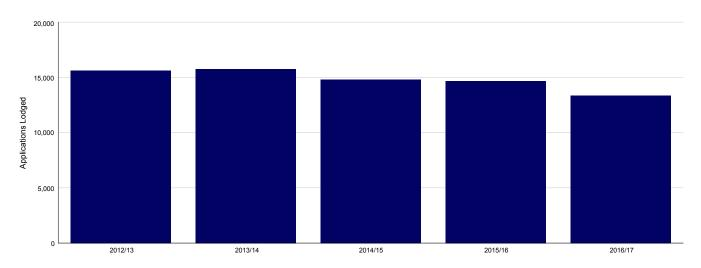


General Applications Lodged

| Remedy Type | 2012/13 | 2013/14 | 2014/15 | 2015/16 | 2016/17 | % Change 1 Year | % Change 5 Years |
|---|---------|---------|---------|---------|---------|--------------------|---------------------|
| Animal Welfare Act | 8 | 21 | 2 | 3 | 9 | n/a | n/a |
| Applications under the Mandatory Testing (Infectious Diseases) Act 2014 | | | 1 | 3 | 2 | n/a | n/a |
| Building Act 2011 | 11 | 12 | 13 | 8 | 3 | n/a | n/a |
| Corporations Act | 2 | | | | | n/a | n/a |
| Criminal & Found Property Disposal Act | 5 | 7 | 5 | 8 | 3 | n/a | n/a |
| Criminal Investigation Act | | | 1 | | | n/a | n/a |
| Dividing Fence | 188 | 176 | 178 | 170 | 179 | 5.3% | -4.8% |
| Dog Act 1976 | | | | | 1 | n/a | n/a |
| Local Govt (Misc Provisions) Act | 2 | | 1 | 2 | | n/a | n/a |
| National Consumer Credit Protection Act 2009 (Commonwealth) | 32 | 16 | 32 | 11 | 5 | n/a | n/a |
| Total | 248 | 232 | 233 | 205 | 202 | -1.5% | -18.5% |

- (a) These are the number of general applications lodged in the Magistrates Court of Western Australia, by remedy type.
- (b) The unit of measure is the number of new cases commenced in the court during the reporting period.
- (c) If 'n/a' is present in the % Change column, the values of the columns in the table being compared are less than or equal to 10. It is not appropriate to make statistical comparisons for variables with values this low.

General Procedure Claim Applications Lodged

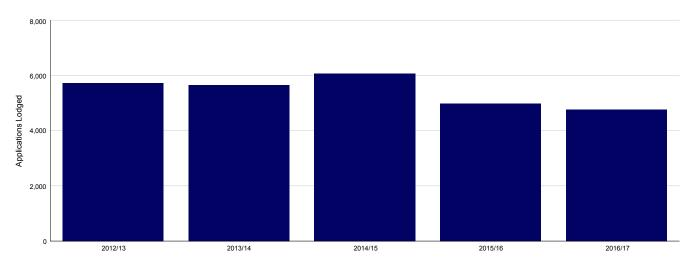


General Procedure Claim Applications Lodged

| Remedy Type | 2012/13 | 2013/14 | 2014/15 | 2015/16 | 2016/17 | % Change 1 Year | % Change 5 Years |
|---|---------|---------|---------|---------|---------|--------------------|---------------------|
| 01. Sale of Goods & Services | 3,226 | 2,940 | 2,663 | 2,349 | 2,201 | -6.3% | -31.8% |
| 02. Council Rates | 6,505 | 6,513 | 6,484 | 6,241 | 4,627 | -25.9% | -28.9% |
| 03. Motor Vehicle Accident | 630 | 1,065 | 1,470 | 2,012 | 2,257 | 12.2% | 258.3% |
| 04. Breach of Contract | 3,212 | 3,145 | 2,235 | 2,108 | 2,198 | 4.3% | -31.6% |
| 05. Tax/Water Rates | 577 | 435 | 368 | 274 | 311 | 13.5% | -46.1% |
| 06. Strata Plan Fees | 244 | 278 | 204 | 303 | 338 | 11.6% | 38.5% |
| 07. Consumer Credit/Loan | 617 | 674 | 758 | 688 | 958 | 39.2% | 55.3% |
| 08. Damages not Motor Vehicle | 181 | 142 | 172 | 152 | 125 | -17.8% | -30.9% |
| 09. Personal Injury | 166 | 240 | 173 | 101 | 80 | -20.8% | -51.8% |
| 10. Dishonoured Cheque | 10 | 9 | 5 | 7 | 4 | n/a | n/a |
| 11. Return of Goods | 24 | 26 | 30 | 34 | 22 | -35.3% | -8.3% |
| 12. Outstanding Rent and Costs | 184 | 269 | 176 | 178 | 131 | -26.4% | -28.8% |
| 13. Workers Compensation | 85 | 61 | 82 | 227 | 123 | -45.8% | 44.7% |
| Local Govt (Misc Provisions) Act | | | | 1 | | n/a | n/a |
| National Consumer Credit Protection Act 2009 (Commonwealth) | | | 1 | | | n/a | n/a |
| Remitted from other Jurisdiction | 2 | 2 | 7 | 1 | 3 | n/a | n/a |
| The Payment of an Amount of Money | | | | | 1 | n/a | n/a |
| The Performance of Work | | | | 1 | | n/a | n/a |
| Total | 15,663 | 15,799 | 14,828 | 14,677 | 13,379 | -8.8% | -14.6% |

- (a) These are the number of general procedure claim applications lodged in the Magistrates Court of Western Australia, by remedy type.
- (b) The unit of measure is the number of new cases commenced in the court during the reporting period.
- (c) If 'n/a' is present in the % Change column, the values of the columns in the table being compared are less than or equal to 10. It is not appropriate to make statistical comparisons for variables with values this low.

Minor Cases Claim Applications Lodged

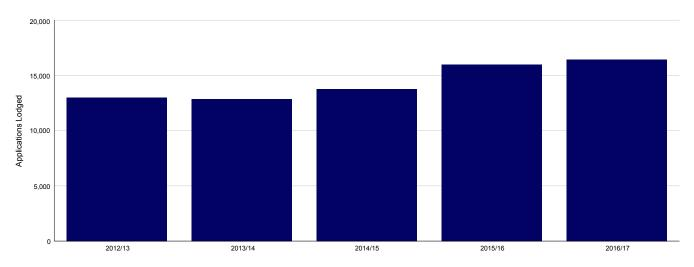


Minor Cases Procedure Claims Lodged

| Remedy Type | 2012/13 | 2013/14 | 2014/15 | 2015/16 | 2016/17 | % Change 1 Year | % Change 5 Years |
|-----------------------------------|---------|---------|---------|---------|---------|--------------------|---------------------|
| 01. Sale of Goods & Services | 1,956 | 2,090 | 2,003 | 2,013 | 1,813 | -9.9% | -7.3% |
| 02. Council Rates | 576 | 577 | 612 | 546 | 413 | -24.4% | -28.3% |
| 03. Motor Vehicle Accident | 237 | 290 | 226 | 205 | 202 | -1.5% | -14.8% |
| 04. Breach of Contract | 883 | 1,008 | 847 | 882 | 886 | 0.5% | 0.3% |
| 05. Tax/Water Rates | 1,285 | 1,094 | 1,776 | 744 | 887 | 19.2% | -31.0% |
| 06. Strata Plan Fees | 19 | 16 | 25 | 29 | 32 | 10.3% | 68.4% |
| 07. Consumer Credit/Loan | 162 | 63 | 112 | 82 | 80 | -2.4% | -50.6% |
| 08. Damages not Motor Vehicle | 168 | 140 | 150 | 152 | 151 | -0.7% | -10.1% |
| 09. Personal Injury | 19 | 26 | 33 | 37 | 16 | -56.8% | -15.8% |
| 10. Dishonoured Cheque | 16 | 10 | 9 | 7 | 10 | n/a | n/a |
| 11. Return of Goods | 107 | 94 | 71 | 122 | 77 | -36.9% | -28.0% |
| 12. Outstanding Rent and Costs | 294 | 238 | 206 | 168 | 198 | 17.9% | -32.7% |
| 13. Workers Compensation | 1 | 5 | 5 | 2 | 2 | n/a | n/a |
| Remitted from other Jurisdiction | | | 1 | | | n/a | n/a |
| The Payment of an Amount of Money | 2 | 3 | 1 | 2 | 1 | n/a | n/a |
| The Providing of Services | | | 1 | | | n/a | n/a |
| Total | 5,725 | 5,654 | 6,078 | 4,991 | 4,768 | -4.5% | -16.7% |

- (a) These are the number of minor case procedure claim applications lodged in the Magistrates Court of Western Australia, by remedy type.
- (b) The unit of measure is the number of new cases commenced in the court during the reporting period.
- (c) If 'n/a' is present in the % Change column, the values of the columns in the table being compared are less than or equal to 10. It is not appropriate to make statistical comparisons for variables with values this low.

Residential Tenancy Applications Lodged

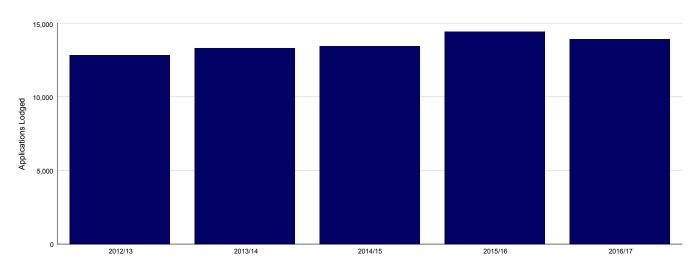


Residential Tenancy Applications Lodged

| Initiating Document Type | 2012/13 | 2013/14 | 2014/15 | 2015/16 | 2016/17 | % Change 1 Year | % Change 5 Years |
|--|---------|---------|---------|---------|---------|--------------------|---------------------|
| Application for Appeal/Review | | 1 | | | | n/a | n/a |
| Form 1A - Application for Leave to Lodge a Document | | | | | 1 | n/a | n/a |
| Inactive Notice | | | | | 1 | n/a | n/a |
| Residential Tenancies Order for Disposal of Security Bond - Form 10 | | | | 2 | 1 | n/a | n/a |
| Residential Tenancy Form 11 Proceeds of Sale of Abandoned Goods | 1 | | 1 | | 1 | n/a | n/a |
| Residential Tenancy Form 12 General Application | 7,827 | 7,785 | 8,350 | 9,948 | 9,876 | -0.7% | 26.2% |
| Residential Tenancy Form 6 Bond Disposal Application | 5,207 | 5,083 | 5,450 | 6,076 | 6,601 | 8.6% | 26.8% |
| Total | 13,035 | 12,869 | 13,801 | 16,026 | 16,481 | 2.8% | 26.4% |

- (a) These are the number of residential tenancy applications lodged in the Magistrates Court of Western Australia, by initiating document type.
- (b) The unit of measure is the number of new cases commenced in the court during the reporting period.
- (c) If 'n/a' is present in the % Change column, the values of the columns in the table being compared are less than or equal to 10. It is not appropriate to make statistical comparisons for variables with values this low.

Restraining Order Applications Lodged

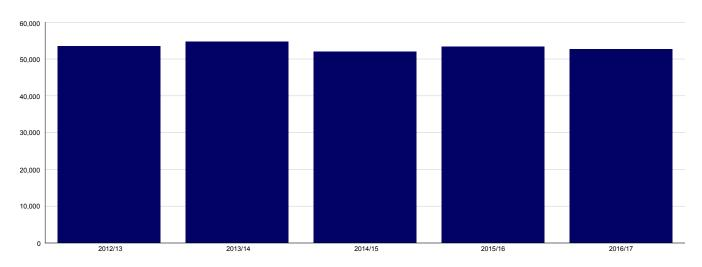


Restraining Order Applications Lodged

| Remedy Type | 2012/13 | 2013/14 | 2014/15 | 2015/16 | 2016/17 | % Change 1 Year | % Change 5 Years |
|---|---------|---------|---------|---------|---------|--------------------|---------------------|
| Interstate/Foreign Restraining Order Registration | 32 | 21 | 33 | 51 | 59 | 15.7% | 84.4% |
| Misconduct Restraining Order | 779 | 654 | 661 | 771 | 836 | 8.4% | 7.3% |
| Prostitution Restraining Order | | 2 | | | | n/a | n/a |
| Telephone Violence Restraining Order | 2 | 2 | 1 | 6 | 1 | n/a | n/a |
| Violence Restraining Order | 12,033 | 12,663 | 12,787 | 13,609 | 13,042 | -4.2% | 8.4% |
| Total | 12,846 | 13,342 | 13,482 | 14,437 | 13,938 | -3.5% | 8.5% |

- (a) These are the number of restraining order applications lodged in the Magistrates Court of Western Australia, by remedy type.
- (b) The unit of measure is the number of new cases commenced in the court during the reporting period.
- (c) If 'n/a' is present in the % Change column, the values of the columns in the table being compared are less than or equal to 10. It is not appropriate to make statistical comparisons for variables with values this low.

Civil Applications Finalised

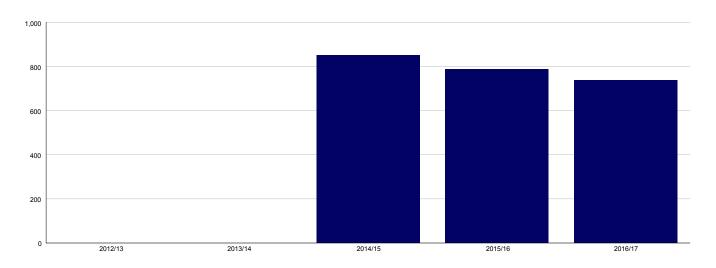


Civil Cases Finalised

| Matter Type | 2012/13 | 2013/14 | 2014/15 | 2015/16 | 2016/17 | % Change 1 Year | % Change 5 Years |
|---|---------|---------|---------|---------|---------|--------------------|---------------------|
| Appeals and Reviews | 1 | | | | | n/a | n/a |
| Application for cancellation of enforcement warrant | | 31 | 15 | 10 | | n/a | n/a |
| Auctioneer's Licence | 41 | 342 | 157 | 79 | 61 | -22.8% | 48.8% |
| Consumer/Trader Claim | 1,518 | 1,728 | 1,573 | 1,682 | 1,572 | -6.5% | 3.6% |
| Criminal Profits Confiscation Act | 98 | 94 | 72 | 47 | 46 | -2.1% | -53.1% |
| Disposal of Uncollected Goods | 19 | 30 | 23 | 22 | 27 | 22.7% | 42.1% |
| Extraordinary Driver's Licence | 3,022 | 3,001 | 2,607 | 2,354 | 2,144 | -8.9% | -29.1% |
| General Application | 217 | 255 | 233 | 247 | 188 | -23.9% | -13.4% |
| General Procedure Claim | 15,851 | 15,456 | 15,238 | 14,644 | 15,163 | 3.5% | -4.3% |
| General Summons/Plaint | 1 | | | | 1 | n/a | n/a |
| Minor Cases Procedure Claim | 6,322 | 5,478 | 5,903 | 5,560 | 5,085 | -8.5% | -19.6% |
| Prohibited Behaviour Order | 27 | 63 | 45 | 20 | 24 | 20.0% | -11.1% |
| Recovery Of Possession Of Land | 26 | 58 | 31 | 41 | 24 | -41.5% | -7.7% |
| Registration Of Orders | 550 | 564 | 550 | 519 | 410 | -21.0% | -25.5% |
| Residential Tenancies | 13,268 | 14,408 | 12,356 | 14,327 | 15,123 | 5.6% | 14.0% |
| Restraining Of Goods/Property Order | 2 | 2 | 6 | 2 | 1 | n/a | n/a |
| Restraining Order | 12,629 | 13,307 | 13,291 | 13,940 | 12,929 | -7.3% | 2.4% |
| Restraint Of Debtors Action | 2 | 2 | 11 | 1 | 1 | n/a | n/a |
| Revocation of Disqualification Notice | 8 | 7 | 6 | | 6 | n/a | n/a |
| Set Aside Licence Suspension | | 1 | 10 | | 8 | n/a | n/a |
| Under Age Marriage | 2 | 1 | 1 | 1 | 2 | n/a | n/a |
| Total | 53,604 | 54,828 | 52,128 | 53,496 | 52,815 | -1.3% | -1.5% |

- (a) These are the number of civil cases finalised in the Magistrates Court of Western Australia, by case type.
- (b) The unit of measure is the number of cases finalised in the court during the reporting period.
- (c) If 'n/a' is present in the % Change column, the values of the columns in the table being compared are less than or equal to 10. It is not appropriate to make statistical comparisons for variables with values this low.

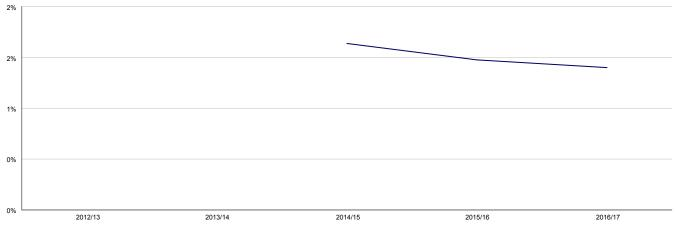
Civil Finalisations by Trial



Civil Trial Finalisations

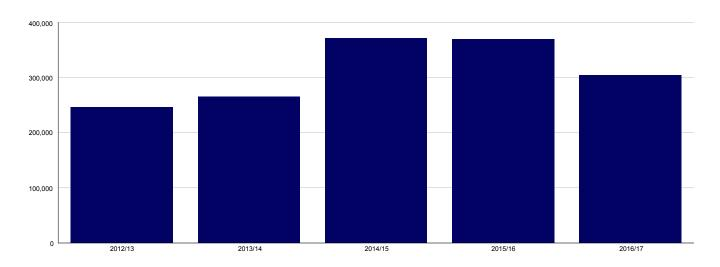
| | 2012/13 | 2013/14 | 2014/15 | 2015/16 | 2016/17 | % Change 1 Year | % Change 5 Years |
|-----------------------------|---------|---------|---------|---------|---------|--------------------|---------------------|
| Finalised Without Trial | | | 51,275 | 52,707 | 52,076 | -1.2% | n/a |
| Finalised by Trial | | | 853 | 789 | 739 | -6.3% | n/a |
| Total | | | 52,128 | 53,496 | 52,815 | -1.3% | n/a |
| Per cent finalised by trial | | | 1.6% | 1.5% | 1.4% | -5.1% | n/a |





- (a) These are the number of civil cases which were finalised in the Magistrates Court of Western Australia, broken down by whether a trial proceeded or not for the matter.
- (b) When parties to a civil dispute are not able to resolve their case by alternative dispute resolution or other means, the case will progress to a trial where the evidence and law are heard and considered in court by a judicial officer and a decision is made to resolve the case.
- (c) Trial related figures are presented from 2014/15 onwards, due to improvements in the Court's civil case management system and the capture of related trial information, and is not comparable to trial information prior to this time.
- (d) If 'n/a' is present in the % Change column, the values of the columns in the table being compared are less than or equal to 10. It is not appropriate to make statistical comparisons for variables with values this low.

Civil Documents Lodged



Civil Documents Lodged

| Matter Type | 2012/13 | 2013/14 | 2014/15 | 2015/16 | 2016/17 | % Change 1 Year | % Change 5 Years |
|--|---------|---------|---------|---------|---------|--------------------|---------------------|
| Application for Extradition | | 7 | | 2 | | n/a | n/a |
| Application for cancellation of enforcement warrant | | 112 | 72 | 29 | | n/a | n/a |
| Application for decision on whether information in seized record is privileged | | 5 | 1 | | | n/a | n/a |
| Application to Breach Surety | | 4 | 12 | 2 | 7 | n/a | n/a |
| Auctioneer's Licence | 415 | 555 | 505 | 488 | 429 | -12.1% | 3.4% |
| Consumer/Trader Claim | 7,299 | 8,246 | 12,538 | 12,347 | 9,473 | -23.3% | 29.8% |
| Criminal | | | 2 | | | n/a | n/a |
| Criminal Profits Confiscation Act | 644 | 665 | 606 | 534 | 703 | 31.6% | 9.2% |
| Disposal of Uncollected Goods | 63 | 125 | 109 | 159 | 169 | 6.3% | 168.3% |
| Extraordinary Driver's Licence | 5,854 | 6,215 | 5,835 | 5,828 | 4,963 | -14.8% | -15.2% |
| General Application | 1,416 | 1,327 | 2,134 | 2,109 | 1,473 | -30.2% | 4.0% |
| General Procedure Claim | 79,664 | 78,548 | 145,617 | 137,753 | 94,300 | -31.5% | 18.4% |
| General Summons/Plaint | 54 | 74 | 86 | 46 | 26 | -43.5% | -51.9% |
| Minor Cases Procedure Claim | 33,262 | 32,216 | 59,407 | 55,508 | 38,657 | -30.4% | 16.2% |
| Prohibited Behaviour Order | 191 | 362 | 40 | 148 | 119 | -19.6% | -37.7% |
| Recovery Of Possession Of Land | 329 | 232 | 383 | 364 | 219 | -39.8% | -33.4% |
| Registration Of Orders | 4,337 | 4,479 | 4,116 | 4,184 | 3,382 | -19.2% | -22.0% |
| Residential Tenancies | 36,807 | 41,285 | 47,567 | 56,813 | 60,944 | 7.3% | 65.6% |
| Restraining Of Goods/Property Order | 8 | 7 | 26 | 12 | 7 | n/a | n/a |
| Restraining Order | 76,214 | 91,279 | 93,109 | 94,023 | 90,172 | -4.1% | 18.3% |
| Restraint Of Debtors Action | 5 | 14 | 25 | 2 | 6 | n/a | n/a |
| Revocation of Disqualification Notice | 16 | 9 | 6 | 1 | 8 | n/a | n/a |
| Set Aside Licence Suspension | | 11 | 15 | | 15 | n/a | n/a |
| Small Debt Summons/Plaint | 8 | | | | | n/a | n/a |
| Trans-Tasman Act Judgements | | | | 1 | 8 | n/a | n/a |
| Under Age Marriage | 7 | 4 | 1 | 4 | 3 | n/a | n/a |
| Total | 246,593 | 265,781 | 372,212 | 370,357 | 305,083 | -17.6% | 23.7% |

- (a) These are the number of civil documents lodged in the Magistrates Court of Western Australia, broken down by matter type.
- (b) If 'n/a' is present in the % Change column, the values of the columns in the table being compared are less than or equal to 10. It is not appropriate to make statistical comparisons for variables with values this low.

Appendix One--Definitions

The following are definitions of case types that are used within the Magistrates Court.

Case Types

Matters lodged within the Magistrates Court are classified by case type. The following definitions specify the differences between the case types used.

Appeals and Reviews

Applications seeking the review of a decision of a Justice of the Peace or a registrar.

Auctioneer's Licence

Application seeking a license to facilitate an auction under the *Auction Sales Act* 1973.

Consumer/Trader Claim

Application under the *Magistrates Court (Civil Proceedings) Act 2004* seeking a remedy in a dispute between a consumer and a trader.

Criminal Profits Confiscation Act

Applications made by the State under the *Criminal Property Confiscation Act 2000*, ordering confiscation in certain circumstances of property acquired as a result of criminal activity and property used for criminal activity.

Disposal of Uncollected Goods

Applications made under the *Disposal of Uncollected Goods Act 1970* seeking the removal of goods left on premises.

Extraordinary Driver's Licence

Application under the *Road Traffic Act 1974* seeking permission to hold an Extraordinary Driver's Licence when a driver has been disqualified from holding or obtaining a driver's licence. A successful application allows someone who has been disqualified from driving to drive in certain circumstances.

General Application

An application under the *Magistrates Court (Civil Proceedings) Act 2004* that is of a non-specific nature.

General Procedure Claim

Application under the *Magistrates Court (Civil Proceedings) Act 2004* seeking a remedy in a dispute where the monetary value of the remedy sought is less than \$75,000.

Minor Cases Procedure Claim

Application under the *Magistrates Court (Civil Proceedings) Act 2004* seeking a remedy in a dispute where the monetary value of the remedy sought is less than \$10,000.

Prohibited Behaviour Order

An application by the State under the *Prohibited Behaviour Orders Act 2010* seeking the prohibition of recurrent criminal activity which is made following certain criminal convictions. When a prohibited behaviour order is made it specifies certain restrictions on a person that aim to prevent that person from engaging in future anti-social offending.

Recovery Of Possession Of Land

An application under the *Magistrates Court (Civil Proceedings) Act 2004* seeking to recover possession of real property (land).

Registration Of Orders

Applications seeking the registration of orders made by other jurisdictions (either interstate or other jurisdicitons in Western Australia) within the Magistrates Court of Western Australian jurisdiction.

Residential Tenancies

A general application under the *Residential Tenancies Act 1987* seeking the intervention of the Court in disputes between tenants and landlords or between co-tenants.

Restraining Of Goods/Property Order

Applications made under the *Restraint of Debtors Act 1984* seeking an order from the court that will restrain the transfer or removal from the state of property until a debt is paid.

Restraining Order

An application under the *Restraining Orders Act 1997* seeking an order restraining the person who is bound from from either: committing an act of abuse, breaching the peace, causing fear, damaging property or intimidating another person. Orders can also be made under the *Prostitution Act 2000* restraining a person from being in or near a specified place or engaging in specified behaviours.

Restraint Of Debtors Action

Applications made under the *Restraint of Debtors Act 1984* seeking an order from the court that will restrain a debtor from leaving the State until a debt is paid.

Revocation of Disqualification Notice

An application under the *Road Traffic Act 1974* seeking to revoke a disqualification from holding or obtaining a driver's licence issued by a police officer within ten days of the commission of an offence.

Under Age Marriage

An application seeking the permission of the Court to allow a marriage between two applicants, where one is under 18 years of age.