

# Report on Criminal Cases in the Magistrates Court of Western Australia 2006/07 to 2010/11

# **Table of Contents**

Criminal Case Lodgments	1
Criminal Charge Lodgments	3
Criminal Case Finalisations	5
Sentencing	6
Custodial Sentences	7
Arrest Warrants Issued	9
Arrest Warrants Returned	10
Bail Refusals for Initial Court Appearance	11
Appendix OneABS Method of Finalisation	12
Appendix TwoAustralian Standard Offence Classification (ASOC) 2008	13

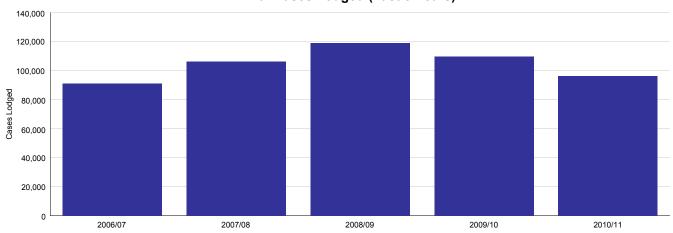
# **About this Report**

The purpose of this report is to provide information about the work carried out by the Magistrates Court of Western Australia. A number of different statistics have been included that illustrate different aspects of the criminal court process. Care must be taken in interpreting these statistics. It is NOT possible to compare one indicator with another as the methods of counting are not aligned.

Separate counting rules that best illustrate the work of the court is utilised for each statistic. Please read the counting rules on each page to help interpret the data.

# **Criminal Case Lodgments**

#### **Criminal Cases Lodged (Last 5 Years)**

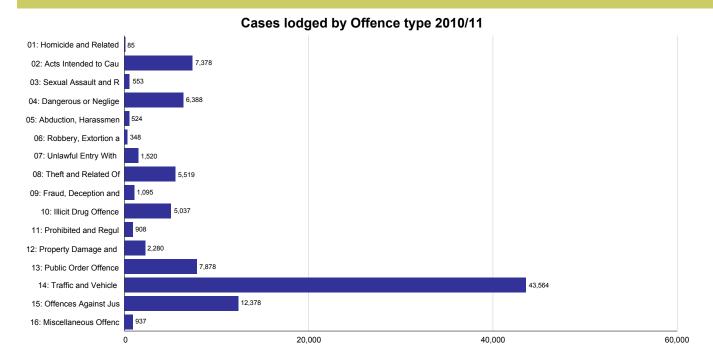


# Case Lodgments by Offence Type (ASOC Division)

ASOC Offence	2006/07	2007/08	2008/09	2009/10	2010/11	% Change 1 Year	% Change 5 Years
01: Homicide and Related Offences	69	64	70	83	85	2.4%	23.2%
02: Acts Intended to Cause Injury	7,660	7,991	8,611	8,337	7,378	-11.5%	-3.7%
03: Sexual Assault and Related Offences	680	747	708	679	553	-18.6%	-18.7%
04: Dangerous or Negligent Acts Endangering Persons	6,968	7,957	8,888	7,075	6,388	-9.7%	-8.3%
05: Abduction, Harassment and Other Offences Against the Person	562	504	566	653	524	-19.8%	-6.8%
06: Robbery, Extortion and Related Offences	327	317	375	365	348	-4.7%	6.4%
07: Unlawful Entry With Intent/Burglary, Break and Enter	1,978	1,974	1,907	1,533	1,520	-0.8%	-23.2%
08: Theft and Related Offences	5,467	5,654	6,355	6,097	5,519	-9.5%	1.0%
09: Fraud, Deception and Related Offences	1,381	1,481	1,536	1,432	1,095	-23.5%	-20.7%
10: Illicit Drug Offences	5,287	5,170	6,264	6,079	5,037	-17.1%	-4.7%
11: Prohibited and Regulated Weapons And Explosives Offences	1,224	1,258	1,166	1,047	908	-13.3%	-25.8%
12: Property Damage and Environmental Pollution	2,136	2,234	2,476	2,370	2,280	-3.8%	6.7%
13: Public Order Offences	7,620	7,298	9,041	9,569	7,878	-17.7%	3.4%
14: Traffic and Vehicle Regulatory Offences	36,856	50,275	56,650	49,307	43,564	-11.6%	18.2%
Offences Against Justice Procedures, 15: Government Security and Government Operations	12,109	12,197	13,332	13,866	12,378	-10.7%	2.2%
16: Miscellaneous Offences	817	929	1,018	1,194	937	-21.5%	14.7%
Total	91,141	106,050	118,963	109,686	96,392	-12.1%	5.8%

- (a) These are the number of criminal cases lodged in Magistrates Court in Western Australia, broken down by offence type.
- (b) The Australian Standard Offence Classification (ASOC) has been used to group offences. ASOC is a national standard developed by the Australian Bureau of Statistics. For more detail, please refer to <a href="https://www.abs.gov.au/ausstats/abs@.nsf/cat/1234.0">www.abs.gov.au/ausstats/abs@.nsf/cat/1234.0</a>
- (c) 'Case' refers to an offender processed through the Magistrates Criminal jurisdiction with one or more charges lodged on any one occasion (e.g. an offender with 16 charges lodged on 14 February and same offender with a further 8 new charges lodged the following day but all heard together in Court on 15 March counts as two cases, not one case or 24 cases).
- (d) Offence descriptions used here are based on the ASOC Division (the top level of the 3 level ASOC hierarchy).
- (e) Excludes all civil cases, Extraordinary Driver's Licence applications, Restraining Order applications and Protection and Care applications.
- (f) 'n/a' in the % Change column indicates that the calculation is 'not appropriate' given that the values of the columns in the table being compared are less than or equal to 10. Comparing values this low is statistically meaningless.

# **Criminal Case Lodgments**



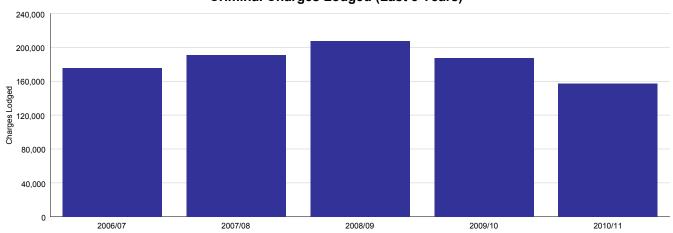
# Case Lodgments by Offence Type (ASOC Division)--Percentage of cases within each Year

ASOC Offence	2006/07	2007/08	2008/09	2009/10	2010/11	% Change 1 Year	% Change 5 Years
01: Homicide and Related Offences	0.1%	0.1%	0.1%	0.1%	0.1%	n/a	n/a
02: Acts Intended to Cause Injury	8.4%	7.5%	7.2%	7.6%	7.7%	n/a	n/a
03: Sexual Assault and Related Offences	0.7%	0.7%	0.6%	0.6%	0.6%	n/a	n/a
04: Dangerous or Negligent Acts Endangering Persons	7.6%	7.5%	7.5%	6.5%	6.6%	n/a	n/a
05: Abduction, Harassment and Other Offences Against the Person	0.6%	0.5%	0.5%	0.6%	0.5%	n/a	n/a
06: Robbery, Extortion and Related Offences	0.4%	0.3%	0.3%	0.3%	0.4%	n/a	n/a
07: Unlawful Entry With Intent/Burglary, Break and Enter	2.2%	1.9%	1.6%	1.4%	1.6%	n/a	n/a
08: Theft and Related Offences	6.0%	5.3%	5.3%	5.6%	5.7%	n/a	n/a
09: Fraud, Deception and Related Offences	1.5%	1.4%	1.3%	1.3%	1.1%	n/a	n/a
10: Illicit Drug Offences	5.8%	4.9%	5.3%	5.5%	5.2%	n/a	n/a
11: Prohibited and Regulated Weapons And Explosives Offences	1.3%	1.2%	1.0%	1.0%	0.9%	n/a	n/a
12: Property Damage and Environmental Pollution	2.3%	2.1%	2.1%	2.2%	2.4%	n/a	n/a
13: Public Order Offences	8.4%	6.9%	7.6%	8.7%	8.2%	n/a	n/a
14: Traffic and Vehicle Regulatory Offences	40.4%	47.4%	47.6%	45.0%	45.2%	0.5%	11.8%
Offences Against Justice Procedures, 15: Government Security and Government Operations	13.3%	11.5%	11.2%	12.6%	12.8%	1.6%	-3.3%
16: Miscellaneous Offences	0.9%	0.9%	0.9%	1.1%	1.0%	n/a	n/a

- (a) These are the number of criminal cases lodged in the Magistrates Court in Western Australia, broken down by offence type.
- (b) The Australian Standard Offence Classification (ASOC) has been used to group offences. ASOC is a national standard used to group offences in a 3 level hierarchy.
- (c) Offence descriptions used here are based on the ASOC Division (the top level of the ASOC hierarchy). See appendix for more details.
- (d) 'n/a' in the % Change column indicates that the calculation is 'not appropriate' given that the values of the columns in the table being compared are less than or equal to 1%. Comparing values this low is statistically meaningless.

# **Criminal Charge Lodgments**

# **Criminal Charges Lodged (Last 5 Years)**

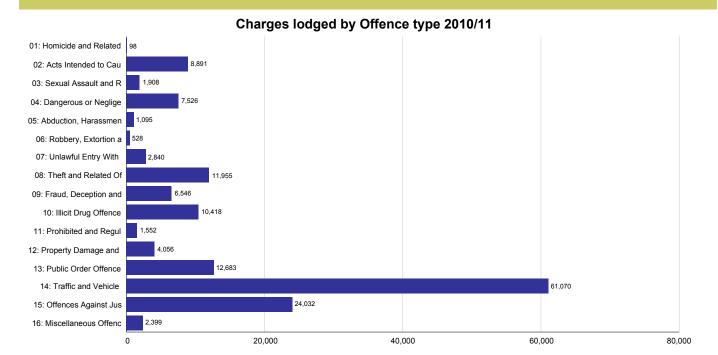


# **Charge Lodgments by Offence Type (ASOC Division)**

ASOC Offence	2006/07	2007/08	2008/09	2009/10	2010/11	% Change 1 Year	% Change 5 Years
01: Homicide and Related Offences	75	70	79	94	98	4.3%	30.7%
02: Acts Intended to Cause Injury	9,448	9,732	10,574	9,979	8,891	-10.9%	-5.9%
03: Sexual Assault and Related Offences	2,366	2,397	2,714	2,097	1,908	-9.0%	-19.4%
04: Dangerous or Negligent Acts Endangering Persons	8,692	9,836	10,961	8,652	7,526	-13.0%	-13.4%
05: Abduction, Harassment and Other Offences Against the Person	1,374	1,235	1,481	1,418	1,095	-22.8%	-20.3%
06: Robbery, Extortion and Related Offences	553	571	572	609	528	-13.3%	-4.5%
07: Unlawful Entry With Intent/Burglary, Break and Enter	3,663	3,620	3,320	2,856	2,840	-0.6%	-22.5%
08: Theft and Related Offences	19,365	15,266	13,848	13,017	11,955	-8.2%	-38.3%
09: Fraud, Deception and Related Offences	9,767	9,222	9,506	11,045	6,546	-40.7%	-33.0%
10: Illicit Drug Offences	12,414	11,526	13,000	13,156	10,418	-20.8%	-16.1%
11: Prohibited and Regulated Weapons And Explosives Offences	2,092	2,243	2,031	1,852	1,552	-16.2%	-25.8%
12: Property Damage and Environmental Pollution	4,226	4,264	4,789	4,681	4,056	-13.4%	-4.0%
13: Public Order Offences	12,609	12,762	15,253	15,740	12,683	-19.4%	0.6%
14: Traffic and Vehicle Regulatory Offences	62,229	82,175	90,128	71,994	61,070	-15.2%	-1.9%
Offences Against Justice Procedures, 15: Government Security and Government Operations	24,454	23,763	26,397	27,188	24,032	-11.6%	-1.7%
16: Miscellaneous Offences	2,431	2,238	2,950	3,024	2,399	-20.7%	-1.3%
Total	175,758	190,920	207,603	187,402	157,597	-15.9%	-10.3%

- $\hbox{(a) These are the number of criminal charges lodged in the Magistrates Court in Western Australia.}\\$
- (b) A charge is a single allegation that an accused has breached a provision of the criminal law. A charge is not counted as a case. A case can be made up of one or more charges.
- (c) Only initial lodgments are counted, excluding all arrest warrant returns and reactivated charges.
- (d) Excludes all civil cases, Extraordinary Driver's Licence applications, Restraining Order applications and Protection and Care applications.
- (e) 'n/a' in the % Change column indicates that the calculation is 'not appropriate' given that the values of the columns in the table being compared are less than or equal to 10. Comparing values this low is statistically meaningless.

# **Criminal Charge Lodgments**



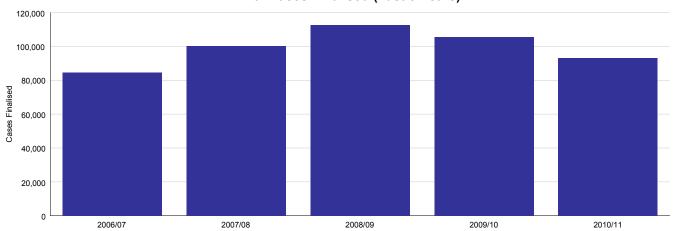
# Charge Lodgments by Offence Type (ASOC Division)--Percentage of cases within each Year

ASOC Offence	2006/07	2007/08	2008/09	2009/10	2010/11	% Change 1 Year	% Change 5 Years
01: Homicide and Related Offences	0.0%	0.0%	0.0%	0.1%	0.1%	n/a	n/a
02: Acts Intended to Cause Injury	5.4%	5.1%	5.1%	5.3%	5.6%	n/a	n/a
03: Sexual Assault and Related Offences	1.3%	1.3%	1.3%	1.1%	1.2%	n/a	n/a
Dangerous or Negligent Acts Endangering Persons	4.9%	5.2%	5.3%	4.6%	4.8%	n/a	n/a
05: Abduction, Harassment and Other Offences Against the Person	0.8%	0.6%	0.7%	0.8%	0.7%	n/a	n/a
06: Robbery, Extortion and Related Offences	0.3%	0.3%	0.3%	0.3%	0.3%	n/a	n/a
07: Unlawful Entry With Intent/Burglary, Break and Enter	2.1%	1.9%	1.6%	1.5%	1.8%	n/a	n/a
08: Theft and Related Offences	11.0%	8.0%	6.7%	6.9%	7.6%	n/a	n/a
09: Fraud, Deception and Related Offences	5.6%	4.8%	4.6%	5.9%	4.2%	n/a	n/a
10: Illicit Drug Offences	7.1%	6.0%	6.3%	7.0%	6.6%	n/a	n/a
Prohibited and Regulated Weapons And Explosives Offences	1.2%	1.2%	1.0%	1.0%	1.0%	n/a	n/a
12: Property Damage and Environmental Pollution	2.4%	2.2%	2.3%	2.5%	2.6%	n/a	n/a
13: Public Order Offences	7.2%	6.7%	7.3%	8.4%	8.0%	n/a	n/a
14: Traffic and Vehicle Regulatory Offences	35.4%	43.0%	43.4%	38.4%	38.8%	0.9%	9.4%
Offences Against Justice Procedures, 15: Government Security and Government Operations	13.9%	12.4%	12.7%	14.5%	15.2%	5.1%	9.69
16: Miscellaneous Offences	1.4%	1.2%	1.4%	1.6%	1.5%	n/a	n/

- (a) These are the number of criminal charges lodged in the Magistrates Court in Western Australia, broken down by offence type.
- (b) The Australian Standard Offence Classification (ASOC) has been used to group offences. ASOC is a national standard used to group offences in a 3 level hierarchy.
- (c) Offence descriptions used here are based on the ASOC Division (the top level of the ASOC hierarchy). See appendix for more details.
- (d) 'n/a' in the % Change column indicates that the calculation is 'not appropriate' given that the values of the columns in the table being compared are less than or equal to 1%. Comparing values this low is statistically meaningless.

# **Criminal Case Finalisations**

#### **Criminal Cases Finalised (Last 5 Years)**



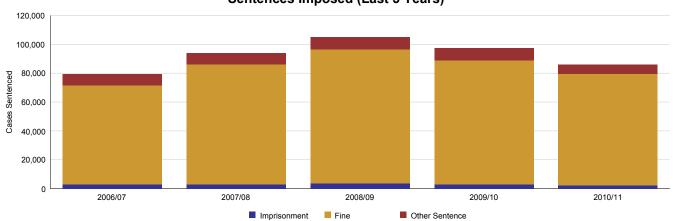
#### **Criminal Cases Finalised by Method of Finalisation**

Method of Finalisation	2006/07	2007/08	2008/09	2009/10	2010/11	% Change 1 Year	% Change 5 Years
Adjudicated finalisation	,	,		,	·	,	
(Charge proven n.f.d.)			2		1	n/a	n/a
Guilty finding by court	1,581	1,566	1,226	1,143	1,169	2.3%	-26.1%
Guilty plea by defendant	66,094	73,838	79,545	74,156	64,415	-13.1%	-2.5%
Guilty ex-parte	12,667	19,768	25,791	23,887	21,536	-9.8%	70.0%
Acquitted by court	126	136	181	214	435	103.3%	245.2%
Not guilty by reason of mental illness/condition	12	4	5	15	6	n/a	n/a
Charge unproven n.e.c.	163	164	125	161	285	77.0%	74.8%
Transfer between court levels							
Committed for trial	501	427	482	486	518	6.6%	3.4%
Committed for sentence	497	444	568	640	548	-14.4%	10.3%
Transfer from a Magistrates'/Childrens' Court to a higher court n.e.c.	827	1,007	753	852	770	-9.6%	-6.9%
Other transfers between court levels n.e.c.	37	34	33	13	10	n/a	n/a
Non-adjudicated finalisation							
Defendant Deceased	32	47	73	80	91	13.8%	184.4%
Unfit to plead	15	31	46	54	18	-66.7%	20.0%
Withdrawn by prosecution	1,864	2,538	3,446	3,700	3,239	-12.5%	73.8%
Transfer to non-court agency			2			n/a	n/a
Other non-adjudicated finalisation n.e.c.	235	258	290	177	115	-35.0%	-51.1%
Total	84,651	100,262	112,568	105,578	93,156	-11.8%	10.0%

- (a) Counts the number of criminal cases finalised by the Magistrates Court in Western Australia. A case is only counted the first time it is finalised. Cases that have previously been finalised then reactivated and finalised once more have been excluded from this count.
- (b) Finalisation is defined as the determination of a case in the Magistrates Court Criminal jurisdiction and involves any action, activity or court order that renders the case unable to proceed any further in that jurisdiction. Examples of finalising actions are the imposition of a sentence, a finding of not-guilty following a trial or the withdrawal of the case by the prosecution.
- (c) The issue of an arrest warrant for failure to attend court when required to do so is not considered a finalisation, even though it renders the case unable to proceed.
- (d) Only the initial finalisation of a case is counted here. Under some circumstances, a criminal case will be reactivated (for example: to make a minor order for the destruction of drugs or for the return of stolen property where that order had not been sought at the time of sentence) but they are generally consequential to the initial method of finalisation.
- (e) The 'Method of Finalisation' used in the table above has been developed by the Australian Bureau of Statistics to assist with the comparison of court outcomes across Australia. Please refer to the appendix for more detail.
- (f) 'n/a' in the % Change column indicates that the calculation is 'not appropriate' given that the values of the columns in the table being compared are less than or equal to 10. Comparing values this low is statistically meaningless.

# Sentencing

#### Sentences Imposed (Last 5 Years)



Sentence	2006/07	2007/08	2008/09	2009/10	2010/11	% Change 1 Year	% Change 5 Years
Imprisonment	2,897	3,146	3,833	2,859	2,489	-12.9%	-14.1%
Suspended Imprisonment Order s76 Sent Act	1,942	2,166	2,512	2,349	1,783	-24.1%	-8.2%
Conditional Suspended Imprisonment Order	12	8	15	22	1	n/a	n/a
Intensive Supervision Order s69 Sent Act	1,132	1,111	1,102	1,073	852	-20.6%	-24.7%
Community Based Order under s62 Sent Act	3,627	3,437	3,354	3,409	2,519	-26.1%	-30.5%
Fine	68,456	82,810	92,609	86,103	76,947	-10.6%	12.4%
Good Behaviour Bond - Com'wlth Offences	7	13	20	24	14	-41.7%	n/a
Conditional Release Order s47 Sent. Act	818	759	930	943	691	-26.7%	-15.5%
Work and Development Order	155	82	100	219	96	-56.2%	-38.1%
No Punishment	214	283	460	613	346	-43.6%	61.7%
Total	79,260	93,815	104,935	97,614	85,738	-12.2%	8.2%

- (a) Counts only those finalised cases where a sentence was imposed by the Magistrates Court.
- (b) Imprisonment means a term to be served in a prison.
- (c) Suspended Imprisonment means that a term of Imprisonment has been ordered, but that the offender is released without having to serve the sentence in a prison provided that they do not reoffend.
- (d) Intensive Supervision Orders and Community Based Orders usually have a community work component as well as a supervision component and may require the offender to comply with a programme condition (for example anger management, alcohol abuse treatment, etc) and may also require the offender to comply with a curfew condition. In addition to this order the court may require the offender to pay the costs of bringing the case to court or to pay a victim compensation.
- (e) A Fine order may include an order requiring the offender to pay the costs of bringing the case to court or to pay a victim compensation.
- (f) A Conditional Release Order and Good Behaviour Bond are orders that the offender agree to be of good behaviour for a defined period of time with the condition that if they fail to do so, will forfeit a set amount of money. In addition to this order the court may require the offender to pay the costs of bringing the case to court or to pay a victim compensation.
- (g) A Work and Development Order is imposed by the court when a fine would normally be imposed but the offender has no means to pay the fine so they are ordered to perform community work in lieu of the fine.
- (h) No Punishment is an order by the court that the offender be release without a formal sentence being imposed. No punishment orders are generally only used for first time offenders or where the court is satisfied that the offender has been punished by some other means. In addition to this order the court may require the offender to pay the costs of bringing the case to court or to pay a victim compensation.
- (i) 'n/a' in the % Change column indicates that the calculation is 'not appropriate' given that the values of the columns in the table being compared are less than or equal to 10. Comparing values this low is statistically meaningless.

# **Custodial Sentences**

# **Custodial Sentences imposed by Offence Type**

ASOC Offence Type	2006/07	2007/08	2008/09	2009/10	2010/11	% Change 1 Year	% Change 5 Years
Homicide and Related Offences			\ <u>\</u>		·		
Driving causing death	4	6	3	5	4	n/a	n/a
Acts Intended to Cause Injury							
Serious assault resulting in injury	356	430	487	427	397	-7.0%	11.5%
Serious assault not resulting in injury	286	314	343	277	286	3.2%	0.0%
Common assault	86	86	103	91	72	-20.9%	-16.3%
Stalking	6	3	5	4	10	n/a	n/a
Sexual Assault and Related Offences							
Aggravated sexual assault	4	8	6	11	14	27.3%	n/a
Non-aggravated sexual assault	5	5	2		1	n/a	n/a
Non-assaultive sexual offences against a child	-	1		1		n/a	n/a
Dangerous or Negligent Acts Endang	ering Persons						
Driving under the influence of alcohol or other	190	212	271	190	144	-24.2%	-24.2%
substance  Dangerous or negligent operation (driving) of a vehicle	47	46	67	42	37	-11.9%	-21.3%
Other dangerous or negligent acts endangering persons, nec	5	8	7	6	2	n/a	n/a
Abduction, Harassment and Other Of	fonces Assiss	t the Person					
·			00	00	0.4	0.70/	00.50
Threatening behaviour	17	26	38	23	21	-8.7%	23.5%
Robbery, Extortion and Related Offer	ices					-	
Non-aggravated robbery			1			n/a	n/a
Unlawful Entry With Intent/Burglary, I	Break and Ente	er					
Unlawful entry with intent/burglary, break and enter	504	444	488	371	287	-22.6%	-43.1%
Theft and Related Offences							
Theft of a motor vehicle	85	98	128	75	74	-1.3%	-12.9%
Illegal use of a motor vehicle			1			n/a	n/a
Theft from a person (excluding by force)	1					n/a	n/a
Theft (except motor vehicles), nec	50	42	66	51	40	-21.6%	-20.0%
Receive or handle proceeds of crime	40	60	91	71	57	-19.7%	42.5%
Fraud, Deception and Related Offenc	es						
Obtain benefit by deception	40	43	44	65	30	-53.8%	-25.0%
Forgery of documents	3	1	2	2	2	n/a	n/a
Fraudulent trade practices	1					n/a	n/a
Dishonest conversion		4	5	4	5	n/a	n/a
Other fraud and deception offences, nec	3	5	4	3	2	n/a	n/a
Illicit Drug Offences							
Import illicit drugs				1		n/a	n/a
Deal or traffic in illicit drugs - commercial quantity	44	34	38	26	26	0.0%	-40.9%
Deal or traffic in illicit drugs - non-commercial quantity	4	2	3	1		n/a	n/a
Manufacture illicit drugs			2	1	2	n/a	n/a
Cultivate illicit drugs	4	5	4	3	2	n/a	n/a
Possess illicit drugs	41	48	59	36	22	-38.9%	-46.3%
Use illicit drugs			1			n/a	n/a
Other illicit drug offences, nec		5	3	3		n/a	n/a
Prohibited and Regulated Weapons A	and Explosives	Offences					
Sell, possess and/or use prohibited weapons/explosives	17	18	13	8	13	n/a	-23.5%
Prohibited weapons/explosives offences, nec			1	1		n/a	n/a
Unlawfully obtain or possess regulated weapons/explosives	18	14	28	10	15	n/a	-16.7%
Misuse of regulated weapons/explosives			1			n/a	n/a
Regulated weapons/explosives offences, nec	3	3	4		3	n/a	n/a
Property Damage and Environmental	Pollution						
Property damage by fire or explosion		1		1		n/a	n/a
	62	'		1		11/0	11/0

# **Custodial Sentences**

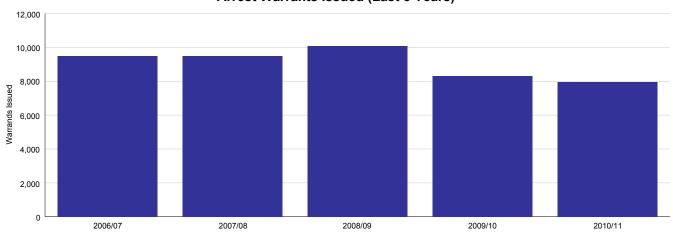
# **Custodial Sentences imposed by Offence Type**

ASOC Offence Type	2006/07	2007/08	2008/09	2009/10	2010/11	% Change 1 Year	% Change 5 Years
Public Order Offences	·	·		· ·	·	· ·	
Trespass	14	13	17	12	10	n/a	n/a
Criminal intent	7	17	9	14	14	0.0%	n/a
Riot and affray	2			1		n/a	n/a
Disorderly conduct, nec			1			n/a	n/a
Prostitution offences	1	1	1			n/a	n/a
Offences against public order sexual standards	4	6	2	3	7	n/a	n/a
Regulated public order offences, nec	1					n/a	n/a
Traffic and Vehicle Regulatory Offend	es						
Drive while licence disqualified or suspended	351	497	667	416	283	-32.0%	-19.4%
Drive without a licence	5	5	12	5	2	n/a	n/a
Exceed the prescribed content of alcohol or other substance limit	1		1		1	n/a	n/a
Regulatory driving offences, nec		2				n/a	n/a
Offences Against Justice Procedures	, Government	Security and	Government	Operations			
Breach of custodial order offences	26	29	15	7	12	n/a	-53.8%
Breach of bail	368	337	469	348	359	3.2%	-2.4%
Breach of community-based order, nec	16	10	13	7	4	n/a	n/a
Breach of violence order	68	84	70	73	73	0.0%	7.4%
Offences against government operations, nec	23	23	44	20	29	45.0%	26.1%
Resist or hinder government officer concerned with government security	1					n/a	n/a
Subvert the course of justice		1				n/a	n/a
Resist or hinder police officer or justice official	54	47	46	37	28	-24.3%	-48.1%
Prison regulation offences	18	18	21	14	32	128.6%	77.8%
Offences against justice procedures, nec	10	8	14	25	7	n/a	n/a
Miscellaneous Offences							
Defamation and libel	1	1				n/a	n/a
Offences against privacy			1	1		n/a	n/a
Import/export regulations			4	2		n/a	n/a
Total	2,897	3,146	3,833	2,859	2,489	-12.9%	-14.1%

- (a) Counts those cases that received a custodial sentence in the Magistrates Court, broken down by the most serious offence on the case.
- (b) As a case may have more than one charge, the most serious offence for which the offender has been sentenced is shown above. The most serious offence is derived by applying the National Offence Index, which ranks the ASOC offences from least serious to most serious.
- (c) The Australian Standard Offence Classification (ASOC) has been used to group offences. ASOC is a national standard developed by the Australian Bureau of Statistics. For more detail, please refer to <a href="https://www.abs.gov.au/ausstats/abs@.nsf/cat/1234.0">www.abs.gov.au/ausstats/abs@.nsf/cat/1234.0</a>
- (d) 'n/a' in the % Change column indicates that the calculation is 'not appropriate' given that the values of the columns in the table being compared are less than or equal to 10. Comparing values this low is statistically meaningless.

# **Arrest Warrants Issued**

# **Arrest Warrants Issued (Last 5 Years)**

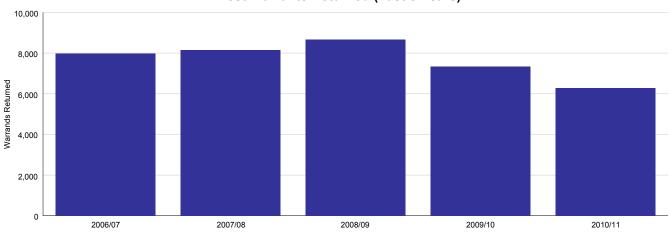


ASOC Division	2006/07	2007/08	2008/09	2009/10	2010/11	% Change 1 Year	% Change 5 Years
01: Homicide and Related Offences	1	1		3	7	n/a	n/a
02: Acts Intended to Cause Injury	1,910	1,950	2,034	1,966	1,854	-5.7%	-2.8%
03: Sexual Assault and Related Offences	49	72	58	57	55	-3.5%	10.5%
04: Dangerous or Negligent Acts Endangering Persons	840	952	1,024	613	577	-5.9%	-42.9%
05: Abduction, Harassment and Other Offences Against the Person	189	198	216	227	199	-12.3%	4.4%
06: Robbery, Extortion and Related Offences	38	46	54	37	40	8.1%	5.4%
07: Unlawful Entry With Intent/Burglary, Break and Enter	651	617	626	463	537	16.0%	-24.6%
08: Theft and Related Offences	1,802	1,820	1,979	1,685	1,793	6.4%	-0.5%
09: Fraud, Deception and Related Offences	461	436	405	382	318	-16.8%	-37.4%
10: Illicit Drug Offences	971	941	837	666	626	-6.0%	-51.8%
11: Prohibited and Regulated Weapons And Explosives Offences	232	219	193	124	135	8.9%	-78.2%
12: Property Damage and Environmental Pollution	610	668	717	569	629	10.5%	3.3%
13: Public Order Offences	1,783	1,526	1,863	1,546	1,324	-14.4%	-29.7%
14: Traffic and Vehicle Regulatory Offences	2,788	3,028	3,211	1,908	1,676	-12.2%	-58.3%
Offences Against Justice Procedures, 15: Government Security and Government Operations	3,021	3,109	3,125	2,836	2,881	1.6%	-4.9%
16: Miscellaneous Offences	101	46	39	37	30	-18.9%	-191.9%
Total .	15,447	15,629	16,381	13,119	12,681	-3.3%	-21.1%

- (a) These are the number of warrants issued by the Magistrates Court in Western Australia for failure to attend court when required to do so, broken down by the most serious offence on the case.
- (b) The Australian Standard Offence Classification (ASOC) has been used to group offences. ASOC is a national standard developed by the Australian Bureau of Statistics. For more detail, please refer to <a href="https://www.abs.gov.au/ausstats/abs@.nsf/cat/1234.0">www.abs.gov.au/ausstats/abs@.nsf/cat/1234.0</a>
- (c) An arrest warrant is issued for failure to attend court whilst on bail or when summoned.
- (d) A warrant counted here relates to one person with one or more charges having an order for a warrant to issue on the same date.
- (e) 'n/a' in the % Change column indicates that the calculation is 'not appropriate' given that the values of the columns in the table being compared are less than or equal to 10. Comparing values this low is statistically meaningless.

# **Arrest Warrants Returned**

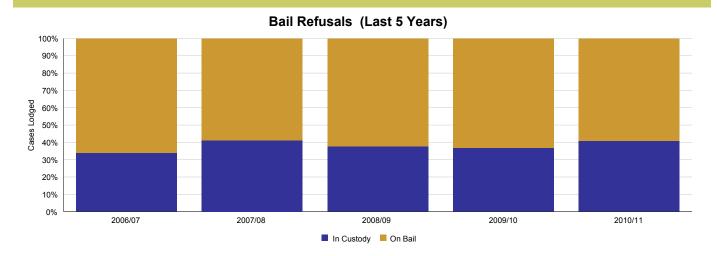
### **Arrest Warrants Returned (Last 5 Years)**



ASOC Division	2006/07	2007/08	2008/09	2009/10	2010/11	% Change 1 Year	% Change 5 Years
01: Homicide and Related Offences		2		1	3	n/a	n/a
02: Acts Intended to Cause Injury	1,669	1,703	1,801	1,712	1,435	-16.2%	-14.0%
03: Sexual Assault and Related Offences	36	57	52	43	46	7.0%	27.8%
04: Dangerous or Negligent Acts Endangering Persons	776	839	952	613	486	-20.7%	-37.4%
05: Abduction, Harassment and Other Offences Against the Person	192	176	190	202	173	-14.4%	-9.9%
06: Robbery, Extortion and Related Offences	30	45	40	34	30	-11.8%	0.0%
07: Unlawful Entry With Intent/Burglary, Break and Enter	527	539	582	425	421	-0.9%	-20.1%
08: Theft and Related Offences	1,588	1,559	1,760	1,490	1,450	-2.7%	-8.7%
09: Fraud, Deception and Related Offences	373	362	386	341	251	-26.4%	-32.7%
10: Illicit Drug Offences	831	842	751	559	497	-11.1%	-40.2%
11: Prohibited and Regulated Weapons And Explosives Offences	202	180	178	108	85	-21.3%	-57.9%
12: Property Damage and Environmental Pollution	554	576	636	532	493	-7.3%	-11.0%
13: Public Order Offences	1,583	1,424	1,686	1,445	1,158	-19.9%	-26.8%
14: Traffic and Vehicle Regulatory Offences	2,434	2,660	2,798	1,911	1,391	-27.2%	-42.9%
Offences Against Justice Procedures, 15: Government Security and Government Operations	2,526	2,643	2,783	2,528	2,332	-7.8%	-7.7%
16: Miscellaneous Offences	76	46	42	32	31	-3.1%	-59.2%
Total	13,397	13,653	14,637	11,976	10,282	-14.1%	-23.3%

- (a) These are the number of warrants returned to a Magistrates Court in Western Australia, broken down by the most serious offence on the case.
- (b) The Australian Standard Offence Classification (ASOC) has been used to group offences. ASOC is a national standard developed by the Australian Bureau of Statistics. For more detail, please refer to <a href="https://www.abs.gov.au/ausstats/abs@.nsf/cat/1234.0">www.abs.gov.au/ausstats/abs@.nsf/cat/1234.0</a>
- (c) An arrest warrant is returned to court following the arrest of the accused and subsequent appearance in the court, or the relisting of the charge or charges before the court to have the warrant cancelled.
- (d) A warrant counted here relates to one person with one or more charges being returned to court following the arrest of an accused or the relisted of warrant charges on the same date.
- (e) Warrants Issued and Warrants returned should not be compared. Because the count of warrants issued and warrants returned is based on a count of an individual at a court sitting on a particular date, the number of charges involved may be different. It is commone for warrants to be issued on a number of different occasions but once the accuse is apprehended and brought to court, all the charges from the different warrant issue occasions are put before the court on the same day.
- (f) 'n/a' in the % Change column indicates that the calculation is 'not appropriate' given that the values of the columns in the table being compared are less than or equal to 10. Comparing values this low is statistically meaningless.

# **Bail Refusals for Initial Court Appearance**



# Percentage of persons arrested and refused bail prior to initial court appearance

ASOC Division	2006/07	2007/08	2008/09	2009/10	2010/11	% Change 1 Year	% Change 5 Years
01: Homicide and Related Offences	100.0%	96.3%	90.9%	86.5%	74.1%	-14.4%	-25.9%
02: Acts Intended to Cause Injury	34.2%	35.2%	34.9%	33.7%	36.1%	7.1%	5.6%
03: Sexual Assault and Related Offences	41.8%	38.9%	39.0%	27.9%	34.5%	23.7%	-17.4%
04: Dangerous or Negligent Acts Endangering Persons	11.0%	17.1%	13.6%	11.8%	14.7%	24.5%	34.0%
05: Abduction, Harassment and Other Offences Against the Person	40.7%	45.0%	45.8%	43.5%	44.1%	1.3%	8.4%
06: Robbery, Extortion and Related Offences	71.0%	72.9%	76.6%	70.7%	77.7%	9.9%	9.3%
07: Unlawful Entry With Intent/Burglary, Break and Enter	55.0%	52.4%	49.0%	42.5%	46.4%	9.2%	-15.6%
08: Theft and Related Offences	31.6%	34.9%	32.2%	25.4%	31.9%	25.7%	1.0%
09: Fraud, Deception and Related Offences	28.9%	41.2%	30.4%	28.1%	29.1%	3.5%	0.6%
10: Illicit Drug Offences	24.4%	31.3%	26.2%	28.5%	34.2%	20.3%	40.4%
11: Prohibited and Regulated Weapons And Explosives Offences	23.7%	37.8%	37.9%	29.8%	35.3%	18.5%	49.1%
12: Property Damage and Environmental Pollution	31.1%	34.2%	33.7%	34.9%	32.5%	-6.8%	4.6%
13: Public Order Offences	9.6%	11.4%	9.3%	9.0%	12.3%	n/a	n/a
14: Traffic and Vehicle Regulatory Offences	9.8%	22.2%	15.7%	11.3%	23.0%	103.8%	n/a
Offences Against Justice Procedures, 15: Government Security and Government Operations	67.9%	70.2%	68.0%	67.7%	70.3%	3.9%	3.5%
16: Miscellaneous Offences	11.4%	19.3%	35.4%	41.2%	37.2%	-9.6%	227.4%
Statewide	34.0%	41.3%	37.8%	36.9%	40.9%	10.7%	20.2%

- (a) These are the number of criminal cases lodged in the Magistrates Court in Western Australia where the accused was arrested and then either released on bail or remanded in custody prior to the initial court appearance. Cases proceeding by way of summons or notice to attend are not counted here.
- (b) Cases have been broken down by Offence Type. The Australian Standard Offence Classification (ASOC) has been used to group offences. ASOC is a national standard developed by the Australian Bureau of Statistics. For more detail, please refer to <a href="www.abs.gov.au/ausstats/abs@.nsf/cat/1234.0">www.abs.gov.au/ausstats/abs@.nsf/cat/1234.0</a>
- (c) Case refers to an offender processed through the Magistrates Court Criminal jurisdictions with one or more charges lodged on any one occasion (e.g. an offender with 16 charges lodged on 14 February and same offender with 8 new charges heard in Court on 15 March counts as two cases, not one case or 24 cases).
- (d) Only initial lodgments are counted, excluding all arrest warrant returns and reactivated cases.
- (e) Excludes all civil cases, Extraordinary Driver's Licence applications, Restraining Order applications and Protection and Care applications.
- (f) 'n/a' in the % Change column indicates that the calculation is 'not appropriate' given that the values of the columns in the table being compared are less than or equal to 1%. Comparing values this low is statistically meaningless.

# **Appendix One--ABS Method of Finalisation**

The Method of Finalisation classification has been developed by the Australian Bureau of Statistics and refers to the process which leads to the completion of a case or cases for a person as an item of business in a particular jurisdiction. A person undergoing court proceedings is considered to be finalised when all charges against that person have been processed to completion within a jurisdiction

#### Classification structure

The Method of Finalisation classification has three major categories distinguishing between finalisations which are adjudicated, transferred between court levels or non-adjudicated.

DivisionSub-DivisionCode100Adjudicated finalisation n.f.d110Charge proven n.f.d.111 Gu

111 Guilty finding by court112 Guilty plea by defendant113 Guilty ex-parte

120 Charge unproven n.f.d

121 Acquitted by court

122 Not guilty by reason of mental illness/condition

123 No case to answer at committal

129 Charge unproven n.e.c.

200 Finalisation by transfer of charges between court levels n.f.d.

210 Transfer from a Magistrates' Court to a higher court n.f.d.

211 Committed for trial

212 Committed for sentence

219 Transfer from a Magistrates' Court to a higher court n.e.c.

220 Transfer from a higher court to a Magistrates' Court

230 Transfer from an intermediate court to a Supreme Court n.f.d.

231 Transfer from an intermediate court to a Supreme Court for trial

232 Transfer from an intermediate court to a Supreme Court for sentence

 $240\ \ Transfer\ from\ a\ Supreme\ Court\ to\ an\ intermediate\ court\ n.f.d.$ 

241 Transfer from a Supreme Court to an intermediate court for trial

242 Transfer from a Supreme Court to an intermediate court for sentence

250 Transfer from a Children's Court to a Magistrates' Court

290 Other transfers between court levels n.e.c.

300 Non-adjudicated finalisation n.f.d.

310 Defendant deceased

330 Unfit to plead

340 Withdrawn by prosecution

350 Transfer to non-court agency

390 Other non-adjudicated finalisation n.e.c

900 Method of finalisation unknown/not stated

NB n.f.d. - not further defined

n.e.c. - not elsewhere classified

Intermediate Court -- in Western Australia refers to the District Court

For more details of the ABS Method of Finalisation, please refer to the publication, Criminal Courts Australia (ABS Catalogue number 4513.0)http://www.abs.gov.au/ausstats/abs@.nsf/Products/4513.0~2007-08~Appendix~METHOD+OF+FINALISATION+CLASSIFICATION+%28Appendix%29?

OpenDocument

# Appendix Two--Australian Standard Offence Classification (ASOC) 2008

The Australian Standard Offence Classification (ASOC) 2008 has been developed by the Australian Bureau of Statistics in order to make it easier to report offence type information and to enable comparison between jurisdictions across Australia. The current version of the ASOC was released in 2008. All offence types in the WA criminal court systems have been mapped to an ASOC code.

#### Classification structure

The ASOC is a three level hierarchy: There are 16 divisions, each with one or more sub-Divisions and each of these has one or more groups. Here is a summary of the types of offences included in each of ASOC Divisions.

#### Division 01: Homicide and Related Offences

Murder, Attempted Murder, Manslaughter, infanticide, accelerate death and dangerous driving causing death.

#### Division 02: Acts intended to cause injury

Serious assaults resulting in injury (grievous bodily harm, actual bodily harm, wounding, deliberate transmission of a grievous bodily disease).

Serious assaults NOT resulting in injury (committed in company, use of a weapon, committed against a vulnerable victim, pregnant female, prison officer, police officer or other justice official, involving more than one victim, part of planned or organised criminal activity or any other aggravating circumstances that do not involve serious bodily harm or injury).

Common assault, stalking, administer illicit drugs, administer poison, drink/food spiking, set mantraps, stupefy a victim and administer sedative or hypnotic drug.

#### **Division 03: Sexual Assault and Related Offences**

Aggravated sexual assault (sexual intercourse, inflict injury or violence, possession of a weapon, consent proscribed/committed against a child or in company).

Non-aggravated sexual assault (indecent assault that does not involve any aggravating circumstances, threat of sexual assault).

Non-assaultive sexual offences against a child (including grooming offences, procuring a child for prostitution and forcing a minor to witness an act of sexual intercourse), child pornography offences, sexual servitude offences (debt bondage, operating a sexual servitude business, people trafficking involving sexual servitude and coercive behaviour such as threat of deportation if person refuses sexual services).

#### Division 04: Dangerous or Negligent acts endangering persons

Driving under the influence of alcohol or other substance, dangerous or negligent operation of a vehicle (dangerous, negligent, careless or reckless driving, fail to have proper control of a vehicle, speeding in dangerous or negligent manner, road racing and culpable navigation), neglect or ill-treatment of person under care (including child neglect), cause grievous bodily harm by negligent act or omission and unlawful interference with aviation (damage equipment or instruments, unlawfully interfere with pilot).

# Division 05: Abduction, Harassment and Other offences against the person

Abduction and kidnapping, deprivation of liberty/false imprisonment and harassment and threatening behaviour (nuisance phone calls, sexual harassment not amounting to assault, sexual assault or stalking and threats to kill, cause fire or explosion or destroy or damage property).

#### Division 06: Robbery, Extortion and Related Offences

Robbery (aggravated and non-aggravated), blackmail and extortion.

#### Division 07: Unlawful entry with intent/Burglary, Break and Enter

Break, enter and steal, burglary, unlawful entry to a structure with intent, ram raid, smash and grab, home invasion (not involving an assault).

#### **Division 08: Theft and Related Offences**

Theft of motor vehicle, illegal use of motor vehicle, theft of motor vehicle parts, theft from person (excluding by force—pick pocketing, bag snatching, passport theft, theft of deeds or bill of sale, theft of cheques or credit cards and EFTPOS cards and theft from residential premises where entry was lawfully gained).

Theft of intellectual property (computer hacking, copyright infringement, computer software piracy, industrial espionage).

Shoplifting, theft from market stalls, theft from wholesale or factory retail outlets, theft of retail goods, leave restaurant without paying, illicit drug theft, theft of weapons or explosives, fare evasion, fuel drive-offs, theft of electricity, gas or water, evade payment for services, theft of animals/livestock and theft of a tram, train, vessel or other vehicle not defined as motor vehicle.

Receive, handle or possess money or goods taken or obtained illegally (includes money laundering, possess stolen goods and possess money from sale of illicit drugs).

Illegal use of property (except motor vehicles--includes illegal use of non-motorised vehicle and illegal use of tools and/or equipment).

#### Division 09: Fraud, Deception and Related Offences

Offences involving a dishonest act or omission carried out with the purpose of deceiving to obtain a benefit (identity fraud, create fictitious identity, cheque/credit card fraud, prescription drug fraud, false name/address, false representation, social security fraud, phishing, sales tax fraud, fraud against insurance companies and computer hacking involving fraud.

Forgery and counterfeiting—create false documents, forge passport or visa, forge birth certificate, forge Commonwealth document, forge bill of sale, share certificate, supply false documentation to get a weapons, explosives licence or permit, forge signature and forge motor vehicle registration certificate.

Possess equipment to make false/illegal instrument, fraudulent trade practices, misrepresentation of professional status and acts intended to obtain financial gain or advantage through dishonest or unscrupulous means not involving fraud (such as selective supply (or non-supply) of a product or acceptance of solicitation of a 'gazumping' offer.

## **Division 10: Illicit Drug Offences**

Import or export illicit drugs, deal or traffic in illicit drugs (commercial and non-commercial quantities), manufacture or cultivate illicit drugs, possess equipment with intent to manufacture or cultivate illicit drugs, possess and/or use illicit drugs, possess money with intent to obtain drugs, possess utensils for using illicit drugs, permit premises to be used to take, sell or distribute drugs and fail to keep register for drugs of addiction.

# Division 11: Prohibited and Regulated Weapons and Explosives Offences

Import or export prohibited weapons/explosives, sell, possess and/or use prohibited weapons/explosives and manufacture or modify prohibited weapons/explosives.

Unlawfully obtain or possess regulated weapons/explosives, misuse of regulated weapons/explosives (discharging offences, storage offences, unlawful use, lending a weapon to minor/unlicensed person and unlawfully modify regulated weapon). Deal or traffic in regulated weapons/explosives, registration offences by licensed owner, registration offences by dealer, dealer's licence offences and offences related to the manufacture or modification of regulated weapons/explosives.

# Appendix Two--Australian Standard Offence Classification (ASOC) 2008

#### Division 12: Property Damage and Environmental Pollution

Arson, malicious property damage by fire or explosion, graffiti/deface building, bill posting.

Vandalism, sacrilege, kill/injure animals, damage/obstruct mines, tamper with motor vehicle (where no property is taken), malicious property damage (not by fire/explosion), contaminate commercial goods and computer hacking involving property damage.

Air pollution offences, water pollution offences, noise pollution offences, soil pollution offences and environmental pollution offences.

#### **Division 13: Public Order Offences**

Trespass (unlawfully on premises, trespass without intent to commit crime and enter restricted areas at major events), criminal intent (go equipped to steal, possess instruments used for theft or burglary, possess articles of disguise, possess any object with intent to destroy or damage property), riot and affray and disorderly conduct (disorderly behaviour in a public place, desecrate graves/interfere with corpse, throw stones not causing injury and hoaxes causing public nuisance).

Regulated public order offences--betting and gambling offences, liquor and tobacco offences, censorship offences (excluding child pornography), prostitution offences, offences against public order sexual standards, consumption of legal substances in regulated places and other offences such as breach of euthanasia legislation not amounting to murder, manslaughter, attempted murder or assault and advertise/seek out a surrogate mother.

Offensive conduct—offensive language, vagrancy, begging, public drunkenness, coarse forms of gesticulation, engage in intercourse in front of minor/child (unless there is an intent to force the child to watch), vilify or incite hatred and cruelty to animals.

#### **Division 14: Traffic and Vehicle Regulatory Offences**

Driver licence offences—drive while licence disqualified or suspended, drive without a licence, drive contrary to conditions of a licence, L or P plate licence offences and fail to produce licence on demand.

Vehicle registration and roadworthiness offences—driving unregistered vehicle, number plates obscured/missing, fail to transfer vehicle ownership, drive an uninsured vehicle, faulty or no lights, defective vehicle, drive an unroadworthy vehicle, motor vehicle pollution and cause excessive noise or smoke.

Regulatory driving offences—drive a vehicle or ride bicycle, horse, skateboard, etc while exceeding the prescribed content of alcohol (not including driving under the influence), speeding, parking offences and other regulated offences such as fail to wear seatbelts, fail to provide life jackets, drive while using a mobile phone, fail to stop after an accident, fail to wear bicycle helmet, refuse preliminary breath test, fail to give way or stop, fail to keep left of double lines and pedestrian offences.

# Division 15: Offences against Justice Procedures, Government Security and Government Operations

Breaches of custodial order offences (escape custody, breach of home detention, breach of suspended sentence).

Breach of community-based orders (breaches of ISO, IYSO, CBO, YCBO, WDO, bail, surety recognisance, parole, etc) and breach of violence and non-violence orders (breaches of VRO and MRO).

Offences against government operations (resist government officials (not police), hinder emergency services, bribery involving government officials, immigration offences, fail to complete census forms, fail to lodge taxation forms, fail to vote, hoax calls to emergency services and postal offences).

Offences against government security (resist or hinder government officer concerned with government security, sedition, mutiny, aid piracy, conspiracy, terrorism offences, incite mutiny). Offences against justice procedures (subvert the course of justice, resist/hinder police officer or justice official, prison regulation offences, contempt of court, fail to attend court, false report and accessory after the fact).

#### **Division 16: Miscellaneous Offences**

Defamation and libel and offences against privacy (actions intended to invade the privacy of an individual or company, such as opening mail, phone tapping—other than phone tapping for espionage purposes—and computer hacking not involving the theft of intellectual property, fraud, property damage or breach of government security).

Public health and safety offences (sanitation offences, disease prevention offences, occupational health and safety offences, transport regulation offences, dangerous substances offences, licit drug offences and public health and safety offences.

Commercial/Industry/Financial regulation—breaches of regulations designed to protect an industrial, commercial or financial activity, comprising acts that are harmful to persons, or acquisitive or deceptive, and that are not directed at health and safety and pollution control, such as restrictive trade/industry practices and foreign boats fishing in Australian fishing zones unlawfully.

Environmental regulation offences such as disobey rules of parks/crown land, littering, possess native game/animals illegally, total fire ban breaches, flora and fauna offences and personal illegal fishing offences, bribery involving an official other than a government official, quarantine offences, import/export regulation offences such as failing to declare goods, procuring or committing an illegal abortion and any other miscellaneous offence not categorised elsewhere within this classification.

For more details of the Australian Standard Offence Classification (ASOC), please refer to the ABS Website (ABS Catalogue number 1234.0) www.abs.gov.au/ausstats/abs@.nsf/cat/1234.0

As well as our FOI and annual reporting responsibilities, the Department has now committed to regularly publishing a wide range of statistics relating to the operation of its various business areas.

The Department receives requests from media outlets on a daily basis for customised statistics, which may be beyond the scope of this statistics package.

All media requests for customised figures are considered individually and the Department will generally supply such information only where the

- · information is stored in a way that it is easily retrievable; and
- · amount of work required to compile and supply customised information is not unreasonable.