

Report on Criminal Cases in the Magistrates Court of Western Australia 2014/15 to 2018/19

Table of Contents

Criminal Case Lodgments	1
Criminal Charge Lodgments	3
Criminal Case Finalisations	5
Sentencing	6
Custodial Sentences	7
Arrest Warrants Issued	ξ
Arrest Warrants Returned	10
Appendix OneABS Method of Finalisation	11
Appendix TwoAustralian and New Zealand Standard Offence Classification (ANZSOC) 2011	12

About this Report

The Department has committed to regularly publishing a wide range of statistics relating to the operation of its various business areas.

The purpose of this report is to provide information about the work carried out by the Magistrates Court of Western Australia. A number of different statistics have been included that illustrate different aspects of the criminal court process. Care must be taken in interpreting these statistics. It is NOT possible to compare one indicator with another as the methods of counting are not aligned.

Separate counting rules that best illustrate the work of the court are utilised for each statistic. Please read the counting rules on each page to help interpret the data.

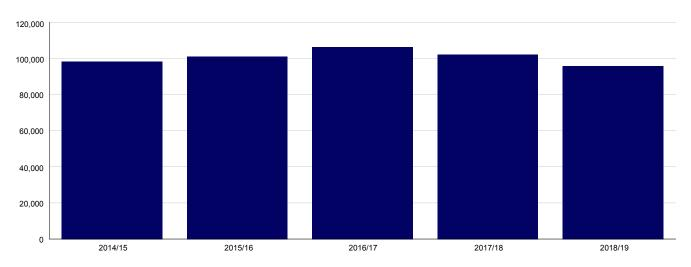
This version of the report was produced on 05 May 2020. Any variances between figures in this report and other publications may be due to differences in the date the report was produced, and the Department's commitment to the continual maintenance and improvement of data capture and storage.

Requests for additional data:

The Department regularly receives requests from media outlets for customised statistics. All requests for customised figures are considered on a case by case basis. The Department will generally supply such information only where the:

- · information is stored in a way that it is easily retrievable; and
- amount of work required to compile and supply customised information is reasonable.

Criminal Case Lodgments

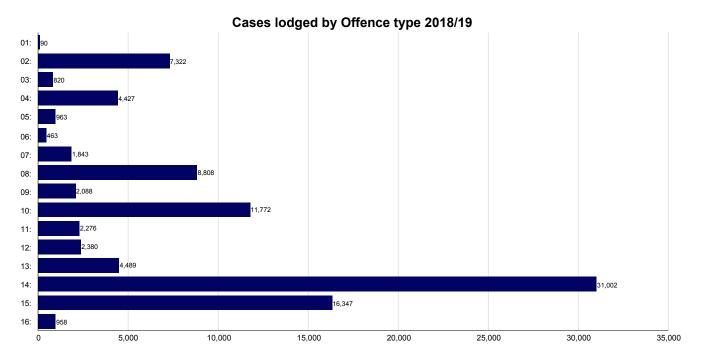


Case Lodgments by Offence Type (ANZSOC Division)

ANZSOC Offence	2014/15	2015/16	2016/17	2017/18	2018/19	% Change 1 Year	% Change 5 Years
01: Homicide and Related Offences	85	74	89	65	90	38.5%	5.9%
02: Acts Intended to Cause Injury	6,197	7,059	8,225	7,569	7,322	-3.3%	18.2%
03: Sexual Assault and Related Offences	608	698	729	761	820	7.8%	34.9%
04: Dangerous or Negligent Acts Endangering Persons	5,474	5,356	4,762	4,561	4,427	-2.9%	-19.1%
05: Abduction, Harassment and Other Offences Against the Person	766	898	996	997	963	-3.4%	25.7%
06: Robbery, Extortion and Related Offences	408	388	468	450	463	2.9%	13.5%
07: Unlawful Entry With Intent/Burglary, Break and Enter	1,744	2,110	2,054	1,875	1,843	-1.7%	5.7%
08: Theft and Related Offences	6,394	7,437	7,973	8,389	8,808	5.0%	37.8%
09: Fraud, Deception and Related Offences	1,727	1,726	2,015	2,183	2,088	-4.4%	20.9%
10: Illicit Drug Offences	10,114	12,000	13,153	12,276	11,772	-4.1%	16.4%
11: Prohibited and Regulated Weapons And Explosives Offences	2,018	2,265	2,383	2,109	2,276	7.9%	12.8%
12: Property Damage and Environmental Pollution	2,174	2,288	2,722	2,554	2,380	-6.8%	9.5%
13: Public Order Offences	6,939	5,595	5,726	4,932	4,489	-9.0%	-35.3%
14: Traffic and Vehicle Regulatory Offences	35,812	34,888	35,027	35,502	31,002	-12.7%	-13.4%
Offences Against Justice Procedures, 15: Government Security and Government Operations	17,007	17,441	19,189	17,196	16,347	-4.9%	-3.9%
16: Miscellaneous Offences	911	899	827	889	958	7.8%	5.2%
Total	98,378	101,122	106,338	102,308	96,048	-6.1%	-2.4%

- (a) These are the number of criminal cases lodged in Magistrates Court in Western Australia, broken down by offence type.
- (b) The Australian and New Zealand Standard Offence Classification (ANZSOC) has been used to group offences. ANZSOC is a national standard developed by the Australian Bureau of Statistics. For more detail, please refer to www.abs.gov.au/ausstats/abs@.nsf/cat/1234.0
- (c) 'Case' refers to an offender processed through the Magistrates Criminal jurisdiction with one or more charges lodged on any one occasion (e.g. an offender with 16 charges lodged on 14 February and same offender with a further 8 new charges lodged the following day but all heard together in Court on 15 March counts as two cases, not one case or 24 cases).
- (d) Offence descriptions used here are based on the ANZSOC Division (the top level of the 3 level ANZSOC hierarchy).
- (e) Excludes all civil cases, Extraordinary Driver's Licence applications, Restraining Order applications and Protection and Care applications.
- (f) If 'n/a' is present in the % Change column, the values of the columns in the table being compared are less than or equal to 10. It is not appropriate to make statistical comparisons for variables with values this low.

Criminal Case Lodgments by Offence Type

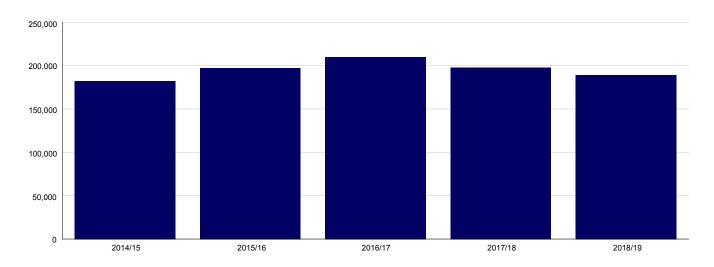


Case Lodgments by Offence Type (ANZSOC Division)--Percentage of cases within each year

ANZSOC Offence	2014/15	2015/16	2016/17	2017/18	2018/19	% Change 1 Year	% Change 5 Years
01: Homicide and Related Offences	0.1%	0.1%	0.1%	0.1%	0.1%	n/a	n/a
02: Acts Intended to Cause Injury	6.3%	7.0%	7.7%	7.4%	7.6%	n/a	n/a
03: Sexual Assault and Related Offences	0.6%	0.7%	0.7%	0.7%	0.9%	n/a	n/a
04: Dangerous or Negligent Acts Endangering Persons	5.6%	5.3%	4.5%	4.5%	4.6%	n/a	n/a
05: Abduction, Harassment and Other Offences Against the Person	0.8%	0.9%	0.9%	1.0%	1.0%	n/a	n/a
06: Robbery, Extortion and Related Offences	0.4%	0.4%	0.4%	0.4%	0.5%	n/a	n/a
07: Unlawful Entry With Intent/Burglary, Break and Enter	1.8%	2.1%	1.9%	1.8%	1.9%	n/a	n/a
08: Theft and Related Offences	6.5%	7.4%	7.5%	8.2%	9.2%	n/a	n/a
09: Fraud, Deception and Related Offences	1.8%	1.7%	1.9%	2.1%	2.2%	n/a	n/a
10: Illicit Drug Offences	10.3%	11.9%	12.4%	12.0%	12.3%	2.1%	19.2%
11: Prohibited and Regulated Weapons And Explosives Offences	2.1%	2.2%	2.2%	2.1%	2.4%	n/a	n/a
12: Property Damage and Environmental Pollution	2.2%	2.3%	2.6%	2.5%	2.5%	n/a	n/a
13: Public Order Offences	7.1%	5.5%	5.4%	4.8%	4.7%	n/a	n/a
14: Traffic and Vehicle Regulatory Offences	36.4%	34.5%	32.9%	34.7%	32.3%	-7.0%	-11.3%
Offences Against Justice Procedures, 15: Government Security and Government Operations	17.3%	17.2%	18.0%	16.8%	17.0%	1.3%	-1.5%
16: Miscellaneous Offences	0.9%	0.9%	0.8%	0.9%	1.0%	n/a	n/a

- (a) These are the proportion of criminal cases lodged in the Magistrates Court in Western Australia, broken down by offence type.
- (b) The Australian and New Zealand Standard Offence Classification (ANZSOC) has been used to group offences. ANZSOC is a national standard used to group offences in a 3 level hierarchy.
- (c) Offence descriptions used here are based on the ANZSOC Division (the top level of the ANZSOC hierarchy) . See appendix for more details.
- (d) If 'n/a' is present in the % Change column, the values of the columns in the table being compared are less than or equal to 10. It is not appropriate to make statistical comparisons for variables with values this low.

Criminal Charge Lodgments

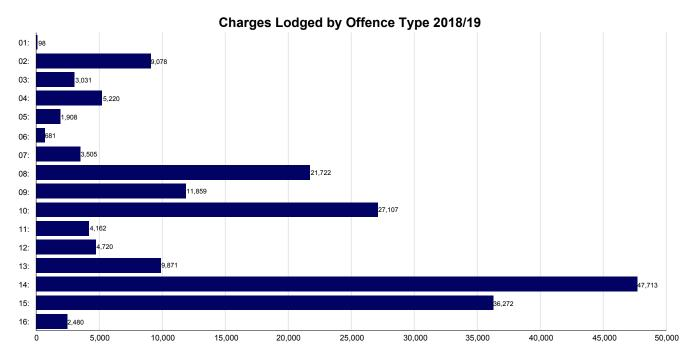


Charge Lodgments by Offence Type (ANZSOC Division)

ANZSOC Offence	2014/15	2015/16	2016/17	2017/18	2018/19	% Change 1 Year	% Change 5 Years
01: Homicide and Related Offences	89	85	97	74	98	32.4%	10.1%
02: Acts Intended to Cause Injury	7,460	8,610	9,988	9,172	9,078	-1.0%	21.7%
03: Sexual Assault and Related Offences	2,567	3,548	3,578	3,046	3,031	-0.5%	18.1%
04: Dangerous or Negligent Acts Endangering Persons	6,147	6,074	5,473	5,241	5,220	-0.4%	-15.1%
05: Abduction, Harassment and Other Offences Against the Person	1,458	1,656	1,995	1,985	1,908	-3.9%	30.9%
06: Robbery, Extortion and Related Offences	555	539	674	587	681	16.0%	22.7%
07: Unlawful Entry With Intent/Burglary, Break and Enter	3,261	3,826	3,872	3,597	3,505	-2.6%	7.5%
08: Theft and Related Offences	17,014	19,793	20,405	20,731	21,722	4.8%	27.7%
09: Fraud, Deception and Related Offences	12,711	11,248	12,309	11,786	11,859	0.6%	-6.7%
10: Illicit Drug Offences	21,561	27,219	29,889	27,467	27,107	-1.3%	25.7%
11: Prohibited and Regulated Weapons And Explosives Offences	3,778	4,227	4,443	3,883	4,162	7.2%	10.2%
12: Property Damage and Environmental Pollution	4,248	4,777	5,822	5,090	4,720	-7.3%	11.1%
13: Public Order Offences	11,545	10,672	11,915	10,483	9,871	-5.8%	-14.5%
14: Traffic and Vehicle Regulatory Offences	54,515	54,632	55,053	53,703	47,713	-11.2%	-12.5%
Offences Against Justice Procedures, 15: Government Security and Government Operations	33,209	37,920	42,469	39,082	36,272	-7.2%	9.2%
16: Miscellaneous Offences	2,675	2,640	2,223	2,243	2,480	10.6%	-7.3%
Total	182,793	197,466	210,205	198,170	189,427	-4.4%	3.6%

- (a) These are the number of criminal charges lodged in the Magistrates Court in Western Australia.
- (b) A charge is a single allegation that an accused has breached a provision of the criminal law. A charge is not counted as a case. A case can be made up of one or more charges.
- (c) Only initial lodgments are counted, excluding all arrest warrant returns and reactivated charges.
- (d) Excludes all civil cases, Extraordinary Driver's Licence applications, Restraining Order applications and Protection and Care applications.
- (e) If 'n/a' is present in the % Change column, the values of the columns in the table being compared are less than or equal to 10. It is not appropriate to make statistical comparisons for variables with values this low.

Criminal Charge Lodgments

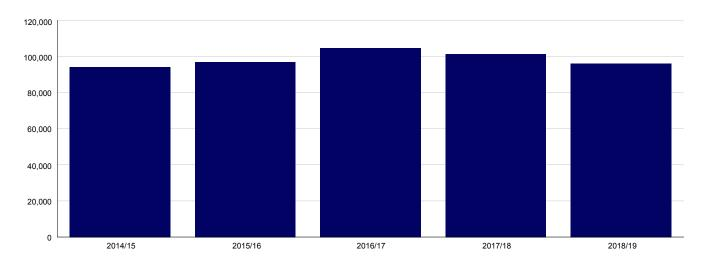


Charge Lodgments by Offence Type (ANZSOC Division)--Percentage of cases within each year

ANZSOC Offence	2014/15	2015/16	2016/17	2017/18	2018/19	% Change 1 Year	% Change 5 Years
01: Homicide and Related Offences	0.0%	0.0%	0.0%	0.0%	0.1%	n/a	n/a
02: Acts Intended to Cause Injury	4.1%	4.4%	4.8%	4.6%	4.8%	n/a	n/a
03: Sexual Assault and Related Offences	1.4%	1.8%	1.7%	1.5%	1.6%	n/a	n/a
04: Dangerous or Negligent Acts Endangering Persons	3.4%	3.1%	2.6%	2.6%	2.8%	n/a	n/a
05: Abduction, Harassment and Other Offences Against the Person	0.8%	0.8%	0.9%	1.0%	1.0%	n/a	n/a
06: Robbery, Extortion and Related Offences	0.3%	0.3%	0.3%	0.3%	0.4%	n/a	n/a
07: Unlawful Entry With Intent/Burglary, Break and Enter	1.8%	1.9%	1.8%	1.8%	1.9%	n/a	n/a
08: Theft and Related Offences	9.3%	10.0%	9.7%	10.5%	11.5%	9.6%	n/a
09: Fraud, Deception and Related Offences	7.0%	5.7%	5.9%	5.9%	6.3%	n/a	n/a
10: Illicit Drug Offences	11.8%	13.8%	14.2%	13.9%	14.3%	3.2%	21.3%
11: Prohibited and Regulated Weapons And Explosives Offences	2.1%	2.1%	2.1%	2.0%	2.2%	n/a	n/a
12: Property Damage and Environmental Pollution	2.3%	2.4%	2.8%	2.6%	2.5%	n/a	n/a
13: Public Order Offences	6.3%	5.4%	5.7%	5.3%	5.2%	n/a	n/a
14: Traffic and Vehicle Regulatory Offences	29.8%	27.7%	26.2%	27.1%	25.2%	-7.1%	-15.5%
Offences Against Justice Procedures, 15: Government Security and Government Operations	18.2%	19.2%	20.2%	19.7%	19.1%	-2.9%	5.4%
16: Miscellaneous Offences	1.5%	1.3%	1.1%	1.1%	1.3%	n/a	n/a

- (a) These are the proportion of criminal charges lodged in the Magistrates Court in Western Australia, broken down by offence type.
- (b) The Australian and New Zealand Standard Offence Classification (ANZSOC) has been used to group offences. ANZSOC is a national standard used to group offences in a 3 level hierarchy.
- (c) Offence descriptions used here are based on the ANZSOC Division (the top level of the ANZSOC hierarchy). See appendix for more details.
- (d) If 'n/a' is present in the % Change column, the values of the columns in the table being compared are less than or equal to 10. It is not appropriate to make statistical comparisons for variables with values this low.

Criminal Case Finalisations

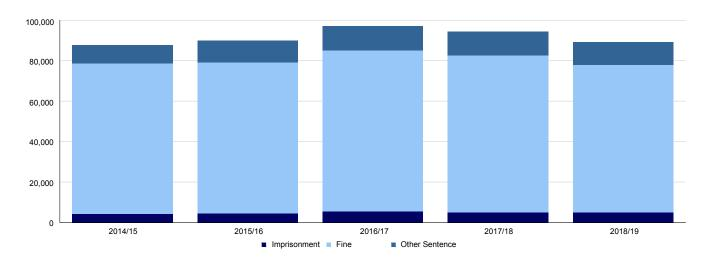


Criminal Cases Finalised by Method of Finalisation

Method of Finalisation	2014/15	2015/16	2016/17	2017/18	2018/19	% Change 1 Year	% Change 5 Years
Adjudicated finalisation				*-			
(Charge proven n.f.d.)	8		1			n/a	n/a
Guilty finding by court	644	445	440	379	385	1.6%	-40.2%
Guilty plea by defendant	59,104	59,828	63,564	58,524	57,724	-1.4%	-2.3%
Guilty ex-parte	28,345	30,058	33,692	36,048	31,471	-12.7%	11.0%
Acquitted by court	586	557	526	701	765	9.1%	30.5%
Not guilty by reason of mental illness/condition	2	2	2	2	10	n/a	n/a
Transfer between court levels							
Committed for trial	561	988	956	1,044	1,175	12.5%	109.4%
Committed for sentence	1,331	1,576	1,440	1,160	1,255	8.2%	-5.7%
Transfer from a Magistrates'/Childrens' Court to a higher court n.e.c.	565	150	161	152	120	-21.1%	-78.8%
Other transfers between court levels n.e.c.	6	1	5	2	4	n/a	n/a
Non-adjudicated finalisation							
Defendant Deceased	9	6	18	53	53	0.0%	n/a
Unfit to plead	10	17	50	42	78	85.7%	n/a
Withdrawn by prosecution	3,075	3,435	3,978	3,443	3,169	-8.0%	3.1%
Transfer to non-court agency	1					n/a	n/a
Other non-adjudicated finalisation n.e.c.	47	31	28	21	17	-19.0%	-63.8%
Total	94,294	97,094	104,861	101,571	96,226	-5.3%	2.0%

- (a) Counts the number of criminal cases finalised by the Magistrates Court in Western Australia. A case is only counted the first time it is finalised. Cases that have previously been finalised then reactivated and finalised once more have been excluded from this count.
- (b) Finalisation is defined as the determination of a case in the Magistrates Court Criminal jurisdiction and involves any action, activity or court order that renders the case unable to proceed any further in that jurisdiction. Examples of finalising actions are the imposition of a sentence, a finding of not-guilty following a trial or the withdrawal of the case by the prosecution.
- (c) The issue of an arrest warrant for failure to attend court when required to do so is not considered a finalisation, even though it renders the case unable to proceed.
- (d) Under some circumstances, a criminal case will be reactivated (for example: to make a minor order for the destruction of drugs or for the return of stolen property where that order had not been sought at the time of sentence) but they are generally consequential to the initial method of finalisation.
- (e) The 'Method of Finalisation' used in the table above has been developed by the Australian Bureau of Statistics to assist with the comparison of court outcomes across Australia. Please refer to the appendix for more detail.
- (f) If 'n/a' is present in the % Change column, the values of the columns in the table being compared are less than or equal to 10. It is not appropriate to make statistical comparisons for variables with values this low.

Sentencing



Sentences Imposed

Sentence Group	2014/15	2015/16	2016/17	2017/18	2018/19	% Change 1 Year	% Change 5 Years
Imprisonment	4,262	4,498	5,467	5,025	5,155	2.6%	21.0%
Conditional Suspended Imprisonment	6	8		589	1,201	103.9%	n/a
Suspended Imprisonment	2,357	2,785	3,165	2,679	2,395	-10.6%	1.6%
Intensive Supervision Order	1,210	1,550	1,781	1,534	1,136	-25.9%	-6.1%
Intensive Youth Supervision Order		1				n/a	n/a
Commonwealth Order and Recognisance	67	48	76	96	85	-11.5%	26.9%
Community Based Order	3,271	4,152	4,626	4,659	4,323	-7.2%	32.2%
Youth Community Based Order	2	2	1			n/a	n/a
Fine	74,473	74,728	79,710	77,720	72,723	-6.4%	-2.3%
Suspended Fine				195	604	209.7%	n/a
Conditional Release Order	1,641	1,472	1,458	1,100	789	-28.3%	-51.9%
Juvenile Good Behaviour Bond	1	1				n/a	n/a
No Punishment	492	476	550	551	435	-21.1%	-11.6%
Work and Development (in lieu of Fine)	22	9	58	34	29	-14.7%	31.8%
Reparation Order	133	285	490	444	393	-11.5%	195.5%
Total	87,937	90,015	97,382	94,626	89,268	-5.7%	1.5%

- (a) Counts only those finalised cases where a sentence was imposed by the Magistrates Court.
- (b) Imprisonment means a term to be served in a prison.
- (c) Suspended Imprisonment means that a term of imprisonment has been ordered, but that the offender is released without having to serve the sentence in a prison provided that they do not reoffend.
- (d) Intensive Supervision Orders and Community Based Orders usually have a community work component as well as a supervision component and may require the offender to comply with a programme condition (for example anger management, alcohol abuse treatment, etc) and may also require the offender to comply with a curfew condition. In addition to this order the court may require the offender to pay the costs of bringing the case to court or to pay a victim compensation.
- (e) A Fine order may include an order requiring the offender to pay the costs of bringing the case to court or to pay a victim compensation.
- (f) A Conditional Release Order and Good Behaviour Bond are orders that the offender agree to be of good behaviour for a defined period of time with the condition that if they fail to do so, will forfeit a set amount of money. In addition to this order the court may require the offender to pay the costs of bringing the case to court or to pay a victim compensation.
- (g) A Work and Development Order is imposed by the court when a fine would normally be imposed but the offender has no means to pay the fine so they are ordered to perform community work in lieu of the fine.
- (h) No Punishment is an order by the court that the offender be release without a formal sentence being imposed. No punishment orders are generally only used for first time offenders or where the court is satisfied that the offender has been punished by some other means. In addition to this order the court may require the offender to pay the costs of bringing the case to court or to pay a victim compensation.
- (i) If 'n/a' is present in the % Change column, the values of the columns in the table being compared are less than or equal to 10. It is not appropriate to make statistical comparisons for variables with values this low.

Custodial Sentences

Custodial Sentences Imposed by Offence Type

ANZSOC Offence Type	2014/15	2015/16	2016/17	2017/18	2018/19	% Change 1 Year	% Change 5 Years
Acts Intended to Cause Injury							
Serious assault resulting in injury	390	397	513	440	444	0.9%	13.8%
Serious assault not resulting in injury	301	327	410	344	380	10.5%	26.2%
Common Assault	83	83	108	106	121	14.2%	45.8%
Stalking	10	4	14	16	17	6.2%	n/a
Other acts intended to cause injury, nec		1	2	1	1	n/a	n/a
Sexual Assault and Related Offences	3						
Aggravated sexual assault		3	3		2	n/a	n/a
Non-aggravated sexual assault	4	6	6	13	12	-7.7%	n/a
Non-assaultive sexual offences against a child	2	1	1	4	1	n/a	n/a
Dangerous or Negligent Acts Endang	gering Persons						
Driving under the influence of alcohol or other substance	92	72	53	80	56	-30.0%	-39.1%
Dangerous or negligent operation (driving) of a vehicle	303	388	418	409	373	-8.8%	23.1%
Neglect or ill-treatment of persons under care				1		n/a	n/a
Other dangerous or negligent acts endangering persons, nec	12	18	30	26	29	11.5%	141.7%
Abduction, Harassment and Other O	ffences Against	the Person					
Harassment and private nuisance	1	1	5	2	3	n/a	n/a
Threatening behaviour	82	80	94	100	133	33.0%	62.2%
Unlawful Entry With Intent/Burglary,	Break and Enter	•	'	1			
Unlawful entry with intent/burglary, break and enter	574	524	693	632	660	4.4%	15.0%
Theft and Related Offences						1	
Theft of a motor vehicle	182	263	263	249	292	17.3%	60.4%
Illegal use of a motor vehicle	.02	200	200	2.0	1	n/a	n/a
Theft from a person (excluding by force)	2	2			4	n/a	n/a
Theft (except motor vehicles), nec	98	80	92	94	98	4.3%	0.0%
Receive or handle proceeds of crime	163	211	261	245	200	-18.4%	22.7%
Fraud, Deception and Related Offend	es						
Obtain benefit by deception	212	121	231	205	261	27.3%	23.1%
Counterfeiting of currency			1			n/a	n/a
Forgery of documents	3	1	4	5	9	n/a	n/a
Misrepresentation of professional status	1	1	1	-	3	n/a	n/a
Dishonest conversion	8	5	5	6	7	n/a	n/a
Other fraud and deception offences, nec	4	3	1	2	1	n/a	n/a
Illicit Drug Offences		-		_			12
Deal or traffic in illicit drugs - commercial quantity	55	62	110	83	91	9.6%	65.5%
Deal or traffic in illicit drugs - non-commercial quantity	4	2	1	1	1	n/a	n/a
Cultivate illicit drugs	5	3	2	4	3	n/a	n/a
Possess illicit drugs	84	75	98	88	72	-18.2%	-14.3%
Other illicit drug offences, nec	15	12	12	22	9	n/a	n/a
Prohibited and Regulated Weapons	And Explosives	Offences				I	
Sell, possess and/or use prohibited weapons/explosives	29	33	45	50	44	-12.0%	51.7%
Prohibited weapons/explosives offences, nec	1	1		2	2	n/a	n/a
Unlawfully obtain or possess regulated weapons/explosives	39	34	52	45	45	0.0%	15.4%
Misuse of regulated weapons/explosives	7	3	1	1	2	n/a	n/a
Deal or traffic regulated weapons/explosives offences	1					n/a	n/a
Regulated weapons/explosives offences, nec	5	6	15	8	11	n/a	n/a
Property Damage and Environmenta	l Pollution						

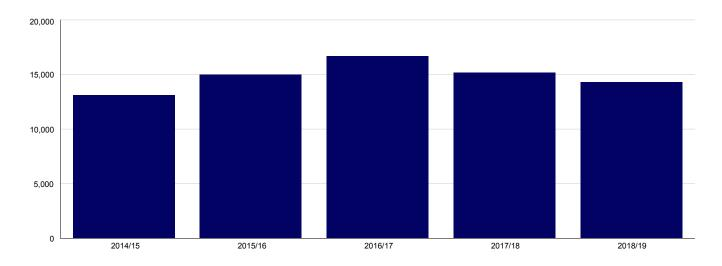
Custodial Sentences

Custodial Sentences Imposed by Offence Type

ANZSOC Offence Type	2014/15	2015/16	2016/17	2017/18	2018/19	% Change 1 Year	% Change 5 Years
Graffiti		1	3	10	5	n/a	n/a
Property damage, nec	125	135	144	135	130	-3.7%	4.0%
Public Order Offences							
Trespass	45	54	83	80	86	7.5%	91.1%
Criminal Intent	27	23	46	26	33	26.9%	22.2%
Riot and affray			4	3	1	n/a	n/a
Disorderly conduct, nec	6	1		2	2	n/a	n/a
Offences against public order sexual standards	9	11	10	14	17	21.4%	n/a
Cruelty to animals	3		1		5	n/a	n/a
Traffic and Vehicle Regulatory Offen	ces						
Drive while licence disqualified or suspended	426	391	406	325	328	0.9%	-23.0%
Drive without a licence	4	140	203	213	206	-3.3%	n/a
Registration offences				1		n/a	n/a
Exceed the prescribed content of alcohol or other substance limit	1	1	1	2		n/a	n/a
Regulatory driving offences, nec	12	18	8	8	13	n/a	8.3%
Offences Against Justice Procedures	s, Government	Security and G	overnment Ope	rations			1
Escape custody offences	19	18	9	15	17	13.3%	-10.5%
Breach of suspended sentence					1	n/a	n/a
Breach of parole					14	n/a	n/a
Breach of bail	502	550	584	478	467	-2.3%	-7.0%
Breach of community-based order, nec	18	10	13	7	2	n/a	n/a
Breach of violence order	173	218	279	280	313	11.8%	80.9%
Resist or hinder govt official (excluding police officer, justice official or govt security officer)	1	4	7	13	13	0.0%	n/a
Immigration offences		1			1	n/a	n/a
Offences against government operations, nec	45	48	53	61	44	-27.9%	-2.2%
Subvert the course of justice					1	n/a	n/a
Resist or hinder police officer or justice official	38	21	23	25	19	-24.0%	-50.0%
Prison regulation offences	2	3	7	3	1	n/a	n/a
Offences against justice procedures, nec	30	23	31	35	44	25.7%	46.7%
Miscellaneous Offences							
Offences against privacy	3	1	4	2	2	n/a	n/a
Disease prevention offences			1		1	n/a	n/a
Licit drug offences				1		n/a	n/a
Commercial/industry/financial regulation	1	2	2	1		n/a	n/a
Import/export regulations					1	n/a	n/a
Other miscellaneous offences, nec		1		1		n/a	n/a
Total	4,262	4,498	5,467	5,025	5,155	2.6%	21.0%

- (a) Counts those cases that received a custodial sentence in the Magistrates Court, broken down by the most serious offence on the case.
- (b) As a case may have more than one charge, the most serious offence for which the offender has been sentenced is shown above. The most serious offence is derived by applying the National Offence Index, which ranks the ANZSOC offences from least serious to most serious.
- (c) The Australian and New Zealand Standard Offence Classification (ANZSOC) has been used to group offences. ANZSOC is a national standard developed by the Australian Bureau of Statistics. For more detail, please refer to www.abs.gov.au/ausstats/abs@.nsf/cat/1234.0
- (d) If 'n/a' is present in the % Change column, the values of the columns in the table being compared are less than or equal to 10. It is not appropriate to make statistical comparisons for variables with values this low.

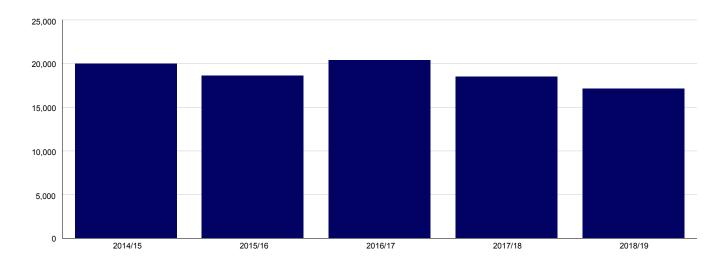
Arrest Warrants Issued



ANZSOC Division	2014/15	2015/16	2016/17	2017/18	2018/19	% Change 1 Year	% Change 5 Years
01: Homicide and Related Offences		4		1	1	n/a	n/a
02: Acts Intended to Cause Injury	1,422	1,683	2,074	1,754	1,602	-8.7%	10.3%
03: Sexual Assault and Related Offences	60	65	82	68	73	7.4%	19.1%
04: Dangerous or Negligent Acts Endangering Persons	330	343	294	281	232	-17.4%	-34.9%
05: Abduction, Harassment and Other Offences Against the Person	192	244	275	235	273	16.2%	34.5%
06: Robbery, Extortion and Related Offences	50	54	55	57	61	7.0%	19.3%
07: Unlawful Entry With Intent/Burglary, Break and Enter	370	356	409	359	326	-9.2%	-12.3%
08: Theft and Related Offences	2,661	3,282	3,690	3,806	3,773	-0.9%	29.2%
09: Fraud, Deception and Related Offences	515	625	660	754	695	-7.8%	23.9%
10: Illicit Drug Offences	1,000	1,325	1,502	1,221	1,162	-4.8%	13.3%
11: Prohibited and Regulated Weapons And Explosives Offences	218	239	270	243	255	4.9%	15.2%
12: Property Damage and Environmental Pollution	523	584	838	696	635	-8.8%	16.1%
13: Public Order Offences	981	1,054	1,200	970	889	-8.4%	-9.5%
14: Traffic and Vehicle Regulatory Offences	1,668	1,820	1,787	1,484	1,258	-15.2%	-27.6%
Offences Against Justice Procedures, 15: Government Security and Government Operations	3,107	3,344	3,562	3,251	3,082	-5.2%	-0.8%
16: Miscellaneous Offences	31	24	14	25	30	20.0%	-4.0%
Total	13,128	15,046	16,712	15,205	14,347	-5.6%	8.0%

- (a) These are the number of warrants issued by the Magistrates Court in Western Australia for failure to attend court when required to do so, broken down by the most serious offence on the case.
- (b) The Australian and New Zealand Standard Offence Classification (ANZSOC) has been used to group offences. ANZSOC is a national standard developed by the Australian Bureau of Statistics. For more detail, please refer to www.abs.gov.au/ausstats/abs@.nsf/cat/1234.0
- (c) An arrest warrant is issued for failure to attend court whilst on bail or when summoned.
- (d) A warrant counted here relates to one person with one or more charges having an order for a warrant to issue on the same date.
- (e) If 'n/a' is present in the % Change column, the values of the columns in the table being compared are less than or equal to 10. It is not appropriate to make statistical comparisons for variables with values this low.

Arrest Warrants Returned



ANZSOC Division	2014/15	2015/16	2016/17	2017/18	2018/19	% Change 1 Year	% Change 5 Years
01: Homicide and Related Offences	3	1		2	1	n/a	n/a
02: Acts Intended to Cause Injury	2,272	2,150	2,482	2,198	1,941	-11.7%	-14.6%
03: Sexual Assault and Related Offences	97	98	78	99	82	-17.2%	-15.5%
04: Dangerous or Negligent Acts Endangering Persons	736	573	535	466	407	-12.7%	-44.7%
05: Abduction, Harassment and Other Offences Against the Person	236	240	285	264	291	10.2%	23.3%
06: Robbery, Extortion and Related Offences	143	115	124	121	107	-11.6%	-25.2%
07: Unlawful Entry With Intent/Burglary, Break and Enter	963	797	824	684	604	-11.7%	-37.3%
08: Theft and Related Offences	3,702	3,720	4,190	4,066	4,088	0.5%	10.4%
09: Fraud, Deception and Related Offences	580	600	653	712	651	-8.6%	12.2%
10: Illicit Drug Offences	1,229	1,322	1,518	1,305	1,181	-9.5%	-3.9%
11: Prohibited and Regulated Weapons And Explosives Offences	223	246	264	228	247	8.3%	10.8%
12: Property Damage and Environmental Pollution	792	798	961	878	784	-10.7%	-1.0%
13: Public Order Offences	1,921	1,579	1,807	1,523	1,349	-11.4%	-29.8%
14: Traffic and Vehicle Regulatory Offences	3,557	3,019	2,776	2,455	2,126	-13.4%	-40.2%
Offences Against Justice Procedures, 15: Government Security and Government Operations	3,553	3,367	3,899	3,545	3,297	-7.0%	-7.2%
16: Miscellaneous Offences	34	18	26	32	25	-21.9%	-26.5%
Total .	20,041	18,643	20,422	18,578	17,181	-7.5%	-14.3%

- (a) These are the number of warrants returned to a Magistrates Court in Western Australia, broken down by the most serious offence on the case.
- (b) The Australian and New Zealand Standard Offence Classification (ANZSOC) has been used to group offences. ANZSOC is a national standard developed by the Australian Bureau of Statistics. For more detail, please refer to www.abs.gov.au/ausstats/abs@.nsf/cat/1234.0
- (c) An arrest warrant is returned to court following the arrest of the accused and subsequent appearance in the court, or the relisting of the charge or charges before the court to have the warrant cancelled.
- (d) A warrant counted here relates to one person with one or more charges being returned to court following the arrest of an accused or the relisted of warrant charges on the same date.
- (e) Warrants issued and warrants returned should not be compared. Because the count of warrants issued and warrants returned is based on a count of an individual at a court sitting on a particular date, the number of charges involved may be different. It is common for warrants to be issued on a number of different occasions but once the accused is apprehended and brought to court, all the charges from the different warrant issue occasions are put before the court on the same day.
- (f) If 'n/a' is present in the % Change column, the values of the columns in the table being compared are less than or equal to 10. It is not appropriate to make statistical comparisons for variables with values this low.

Appendix One--ABS Method of Finalisation

The Method of Finalisation classification has been developed by the Australian Bureau of Statistics and refers to the process which leads to the completion of a case or cases for a person as an item of business in a particular jurisdiction. A person undergoing court proceedings is considered to be finalised when all charges against that person have been processed to completion within a jurisdiction

Classification structure

The Method of Finalisation classification has three major categories distinguishing between finalisations which are adjudicated, transferred between court levels or non-adjudicated.

Division	Sub-Division	Code
100 Adjudica	ted finalisation n.f.d	
	110 Charge proven r	n.f.d.
		111 Guilty finding by court
		112 Guilty plea by defendant
		113 Guilty ex-parte
	120 Charge unprove	n n.f.d
		121 Acquitted by court
		122 Not guilty by reason of mental illness/condition
		123 No case to answer at committal
		129 Charge unproven n.e.c.
200 Finalisat	ion by transfer of charge	es between court levels n.f.d.
	210 Transfer from a	Magistrates' Court to a higher court n.f.d.
		211 Committed for trial
		212 Committed for sentence
		219 Transfer from a Magistrates' Court to a higher court n.e.c.
	220 Transfer from a	higher court to a Magistrates' Court
	230 Transfer from ar	n intermediate court to a Supreme Court n.f.d.
		231 Transfer from an intermediate court to a Supreme Court for trial
		232 Transfer from an intermediate court to a Supreme Court for sentence
	240 Transfer from a	Supreme Court to an intermediate court n.f.d.
		241 Transfer from a Supreme Court to an intermediate court for trial
		242 Transfer from a Supreme Court to an intermediate court for sentence
	250 Transfer from a	Children's Court to a Magistrates' Court
	290 Other transfers I	between court levels n.e.c.
300 Non-adji	udicated finalisation n.f.o	d.
	310 Defendant decea	sed
	330 Unfit to plead	
	340 Withdrawn by pro	osecution
	350 Transfer to non-o	court agency
		cated finalisation n.e.c
900 Method	of finalisation unknown/	not stated

NB n.f.d. - not further defined

n.e.c. - not elsewhere classified

Intermediate Court -- in Western Australia refers to the District Court

For more details of the ABS Method of Finalisation, please refer to the publication, Criminal Courts Australia (ABS Catalogue number 4513.0)http://www.abs.gov.au/ausstats/abs@.nsf/Products/4513.0~2007-08~Appendix~METHOD+OF+FINALISATION+CLASSIFICATION+%28Appendix%29? OpenDocument

Appendix Two--Australian and New Zealand Standard Offence Classification (ANZSOC) 2011

The Australian and New Zealand Standard Offence Classification (ANZSOC) 2008 has been developed by the Australian Bureau of Statistics in order to make it easier to report offence type information and to enable comparison between jurisdictions across Australia. The current version of the ANZSOC was released in 2008, and the name changed from ASOC to ANZSOC in 2011. All offence types in the WA criminal court systems have been mapped to an ANZSOC code.

Classification structure

The ANZSOC is a three level hierarchy: There are 16 divisions, each with one or more sub-Divisions and each of these has one or more groups. Here is a summary of the types of offences included in each of ANZSOC Divisions.

Division 01: Homicide and Related Offences

Murder, Attempted Murder, Manslaughter, infanticide, accelerate death and dangerous driving causing death.

Division 02: Acts intended to cause injury

Serious assaults resulting in injury (grievous bodily harm, actual bodily harm, wounding, deliberate transmission of a grievous bodily disease).

Serious assaults NOT resulting in injury (committed in company, use of a weapon, committed against a vulnerable victim, pregnant female, prison officer, police officer or other justice official, involving more than one victim, part of planned or organised criminal activity or any other aggravating circumstances that do not involve serious bodily harm or injury).

Common assault, stalking, administer illicit drugs, administer poison, drink/food spiking, set mantraps, stupefy a victim and administer sedative or hypnotic drug.

Division 03: Sexual Assault and Related Offences

Aggravated sexual assault (sexual intercourse, inflict injury or violence, possession of a weapon, consent proscribed/committed against a child or in company).

Non-aggravated sexual assault (indecent assault that does not involve any aggravating circumstances, threat of sexual assault).

Non-assaultive sexual offences against a child (including grooming offences, procuring a child for prostitution and forcing a minor to witness an act of sexual intercourse), child pornography offences, sexual servitude offences (debt bondage, operating a sexual servitude business, people trafficking involving sexual servitude and coercive behaviour such as threat of deportation if person refuses sexual services).

Division 04: Dangerous or Negligent acts endangering persons

Driving under the influence of alcohol or other substance, dangerous or negligent operation of a vehicle (dangerous, negligent, careless or reckless driving, fail to have proper control of a vehicle, speeding in dangerous or negligent manner, road racing and culpable navigation), neglect or ill-treatment of person under care (including child neglect), cause grievous bodily harm by negligent act or omission and unlawful interference with aviation (damage equipment or instruments, unlawfully interfere with pilot).

Division 05: Abduction, Harassment and Other offences against the person

Abduction and kidnapping, deprivation of liberty/false imprisonment and harassment and threatening behaviour (nuisance phone calls, sexual harassment not amounting to assault, sexual assault or stalking and threats to kill, cause fire or explosion or destroy or damage property).

Division 06: Robbery, Extortion and Related Offences

Robbery (aggravated and non-aggravated), blackmail and extortion.

Division 07: Unlawful entry with intent/Burglary, Break and Enter

Break, enter and steal, burglary, unlawful entry to a structure with intent, ram raid, smash and grab, home invasion (not involving an assault).

Division 08: Theft and Related Offences

Theft of motor vehicle, illegal use of motor vehicle, theft of motor vehicle parts, theft from person (excluding by force—pick pocketing, bag snatching, passport theft, theft of deeds or bill of sale, theft of cheques or credit cards and EFTPOS cards and theft from residential premises where entry was lawfully gained).

Theft of intellectual property (computer hacking, copyright infringement, computer software piracy, industrial espionage).

Shoplifting, theft from market stalls, theft from wholesale or factory retail outlets, theft of retail goods, leave restaurant without paying, illicit drug theft, theft of weapons or explosives, fare evasion, fuel drive-offs, theft of electricity, gas or water, evade payment for services, theft of animals/livestock and theft of a tram, train, vessel or other vehicle not defined as motor vehicle.

Receive, handle or possess money or goods taken or obtained illegally (includes money laundering, possess stolen goods and possess money from sale of illicit drugs).

Illegal use of property (except motor vehicles--includes illegal use of non-motorised vehicle and illegal use of tools and/or equipment).

Division 09: Fraud, Deception and Related Offences

Offences involving a dishonest act or omission carried out with the purpose of deceiving to obtain a benefit (identity fraud, create fictitious identity, cheque/credit card fraud, prescription drug fraud, false name/address, false representation, social security fraud, phishing, sales tax fraud, fraud against insurance companies and computer hacking involving fraud.

Forgery and counterfeiting--create false documents, forge passport or visa, forge birth certificate, forge Commonwealth document, forge bill of sale, share certificate, supply false documentation to get a weapons, explosives licence or permit, forge signature and forge motor vehicle registration certificate.

Possess equipment to make false/illegal instrument, fraudulent trade practices, misrepresentation of professional status and acts intended to obtain financial gain or advantage through dishonest or unscrupulous means not involving fraud (such as selective supply (or non-supply) of a product or acceptance of solicitation of a 'qazumping' offer.

Division 10: Illicit Drug Offences

Import or export illicit drugs, deal or traffic in illicit drugs (commercial and noncommercial quantities), manufacture or cultivate illicit drugs, possess equipment with intent to manufacture or cultivate illicit drugs, possess and/or use illicit drugs, possess money with intent to obtain drugs, possess utensils for using illicit drugs, permit premises to be used to take, sell or distribute drugs and fail to keep register for drugs of addiction.

Division 11: Prohibited and Regulated Weapons and Explosives Offences

Import or export prohibited weapons/explosives, sell, possess and/or use prohibited weapons/explosives and manufacture or modify prohibited weapons/explosives.

Unlawfully obtain or possess regulated weapons/explosives, misuse of regulated weapons/explosives (discharging offences, storage offences, unlawful use, lending a weapon to minor/unlicensed person and unlawfully modify regulated weapon). Deal or traffic in regulated weapons/explosives, registration offences by licensed owner, registration offences by dealer, dealer's licence offences and offences related to the manufacture or modification of regulated weapons/explosives.

Appendix Two--Australian and New Zealand Standard Offence Classification (ANZSOC) 2011

Division 12: Property Damage and Environmental Pollution

Arson, malicious property damage by fire or explosion, graffiti/deface building, bill posting.

Vandalism, sacrilege, kill/injure animals, damage/obstruct mines, tamper with motor vehicle (where no property is taken), malicious property damage (not by fire/explosion), contaminate commercial goods and computer hacking involving property damage.

Air pollution offences, water pollution offences, noise pollution offences, soil pollution offences and environmental pollution offences.

Division 13: Public Order Offences

Trespass (unlawfully on premises, trespass without intent to commit crime and enter restricted areas at major events), criminal intent (go equipped to steal, possess instruments used for theft or burglary, possess articles of disguise, possess any object with intent to destroy or damage property), riot and affray and disorderly conduct (disorderly behaviour in a public place, desecrate graves/interfere with corpse, throw stones not causing injury and hoaxes causing public nuisance).

Regulated public order offences--betting and gambling offences, liquor and tobacco offences, censorship offences (excluding child pornography), prostitution offences, offences against public order sexual standards, consumption of legal substances in regulated places and other offences such as breach of euthanasia legislation not amounting to murder, manslaughter, attempted murder or assault and advertise/seek out a surrogate mother.

Offensive conduct--offensive language, vagrancy, begging, public drunkenness, coarse forms of gesticulation, engage in intercourse in front of minor/child (unless there is an intent to force the child to watch), vilify or incite hatred and cruelty to animals.

Division 14: Traffic and Vehicle Regulatory Offences

Driver licence offences--drive while licence disqualified or suspended, drive without a licence, drive contrary to conditions of a licence, L or P plate licence offences and fail to produce licence on demand.

Vehicle registration and roadworthiness offences--driving unregistered vehicle, number plates obscured/missing, fail to transfer vehicle ownership, drive an uninsured vehicle, faulty or no lights, defective vehicle, drive an unroadworthy vehicle, motor vehicle pollution and cause excessive noise or smoke.

Regulatory driving offences--drive a vehicle or ride bicycle, horse, skateboard, etc while exceeding the prescribed content of alcohol (not including driving under the influence), speeding, parking offences and other regulated offences such as fail to wear seatbelts, fail to provide life jackets, drive while using a mobile phone, fail to stop after an accident, fail to wear bicycle helmet, refuse preliminary breath test, fail to give way or stop, fail to keep left of double lines and pedestrian offences.

Division 15: Offences against Justice Procedures, Government Security and Government Operations

Breaches of custodial order offences (escape custody, breach of home detention, breach of suspended sentence).

Breach of community-based orders (breaches of ISO, IYSO, CBO, YCBO, WDO, bail, surety recognisance, parole, etc) and breach of violence and non-violence orders (breaches of VRO and MRO).

Offences against government operations (resist government officials (not police), hinder emergency services, bribery involving government officials, immigration offences, fail to complete census forms, fail to lodge taxation forms, fail to vote, hoax calls to emergency services and postal offences).

Offences against government security (resist or hinder government officer concerned with government security, sedition, mutiny, aid piracy, conspiracy, terrorism offences, incite mutiny). Offences against justice procedures (subvert the course of justice, resist/hinder police officer or justice official, prison regulation offences, contempt of court, fail to attend court, false report and accessory after the fact).

Division 16: Miscellaneous Offences

Defamation and libel and offences against privacy (actions intended to invade the privacy of an individual or company, such as opening mail, phone tapping-other than phone tapping for espionage purposes--and computer hacking not involving the theft of intellectual property, fraud, property damage or breach of government security).

Public health and safety offences (sanitation offences, disease prevention offences, occupational health and safety offences, transport regulation offences, dangerous substances offences, licit drug offences and public health and safety offences

Commercial/Industry/Financial regulation--breaches of regulations designed to protect an industrial, commercial or financial activity, comprising acts that are harmful to persons, or acquisitive or deceptive, and that are not directed at health and safety and pollution control, such as restrictive trade/industry practices and foreign boats fishing in Australian fishing zones unlawfully.

Environmental regulation offences such as disobey rules of parks/crown land, littering, possess native game/animals illegally, total fire ban breaches, flora and fauna offences and personal illegal fishing offences, bribery involving an official other than a government official, quarantine offences, import/export regulation offences such as failing to declare goods, procuring or committing an illegal abortion and any other miscellaneous offence not categorised elsewhere within this classification.

For more details of the Australian and New Zealand Standard Offence Classification (ANZSOC), please refer to the ABS Website (ABS Catalogue number 1234.0)www.abs.gov.au/ausstats/abs@.nsf/cat/1234.0