#### Kimberley Floods:

# How to deal with mould following a flood



## **Kimberley Flood Recovery**

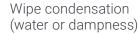
How to avoid mould





windows







Open blinds and curtains



Place all mouldy Throw away all items in bin

wet items in bin

Cleaning simple mould

See over page for details of free cleaning supplies.

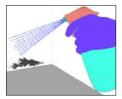




### **Cleaning instructions:**

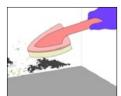


Step 1 Glasses, mask and gloves on



24 degrees

Step 2 Spray mould



Step 3 Scrub mould



Step 4 Rinse brush



Step 5 Wipe away mould



Step 6 Put all used rags in bin

Dealing with complex mould

If there is still lots of mould even after cleaning three times or more do not try to clean the mould again





**Call Housing Direct** on 1300 137 677 to report the mould

Be ready to answer the following questions:

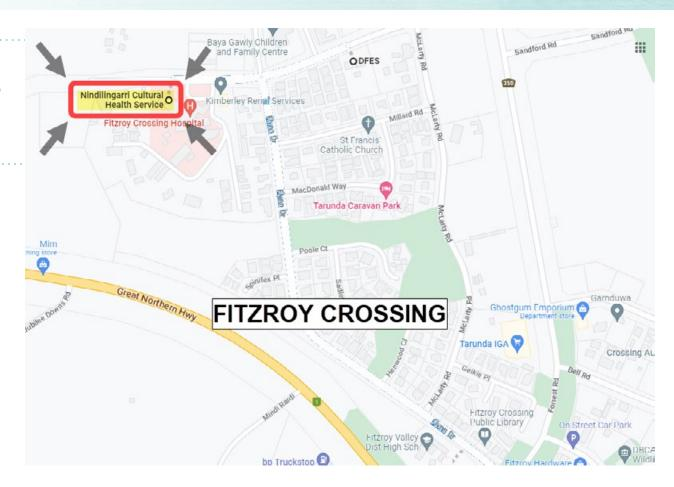
- Where is the mould appearing?
- How much area is it covering?
- What has caused the mould?
- Does anyone in the home have any respiratory issues (i.e. asthma)?
- How many people live in the home?







Free cleaning supplies can be collected from Nindilingarri





## Cleaning supplies include:

