HP Financial Services Customer Portal

Helping customers work more effectively



Real-time Contract Management

Manage contract level information such as commencement dates, rental amounts, terms...



End of Term Contracts

 Review contracts approaching maturity and quickly make end of term decisions (Buyout, Renew, or Return assets)



Contract Documents

 Quickly view and download global contract documents from a single repository



Asset Maintenance

 Quickly update asset information such as serial numbers, purchase order numbers, and equipment locations



Asset Reporting

 Quickly customize and save asset reports that can be scheduled to run on a recurring basis.



Real-time invoice information

Quickly view and download open/closed invoice copies



Reminder Notifications

 Manage contracts milestones thru booking, invoicing, and end of term notifications



Contact HP Financial Services

Our experts are available to resolve any customer issue quickly and effectively.

Landing Page, Access & Menu

Contract origination

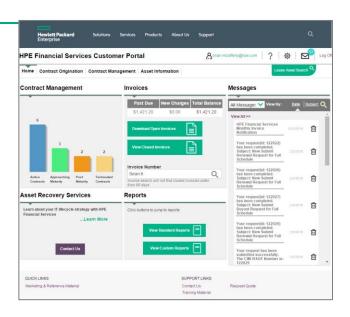
You can easily sign necessary documents and quickly see all the documents HPEFS stores

Contract management

Helps you understand and manage your portfolio of contracts, your payments and what choices can be made at the end, that best suits your needs

Asset management

Gives you the ability to get reports and manage key information on your Portfolio



Administrator

- Has complete control over who has access to the portal and their level of access
- Can view Documents
- Can approve documents within the portal, like Contracts, Certificate of Acceptance
- Can use all reporting capabilities
- Can request end of term quotes

General

- Can view Documents
- Can use all reporting capabilities
- Can request end of term quotes
- Can view all other users linked to the account

Approver

- Can view Documents
- Can approve documents within the portal like Contracts, Certificate of Acceptance
- Can use all reporting capabilities
- Can request end of term quotes
- Can view all other users linked to the account.

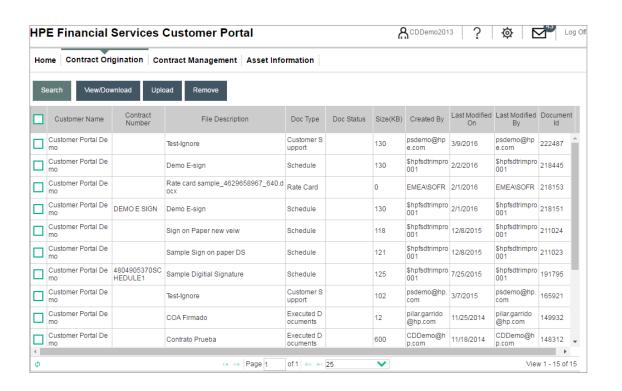
Leasing User

- View can be limited at set up to either
- ASSET INFO ONLY will only see Asset Information tab only
- INVOICE INFO ONLY will see both Contract origination and Contract Management tabs
- User can be set with both

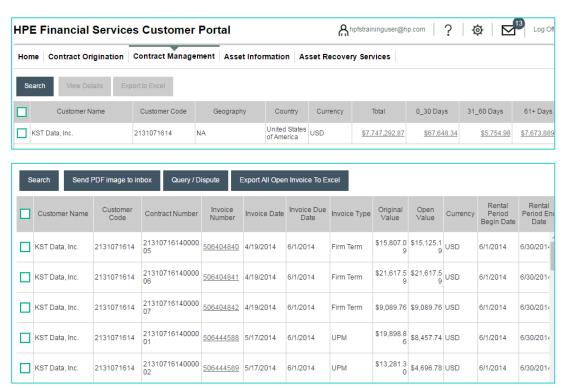
HPE Financial Services

View & Download Documents

Contract Origination / Documents

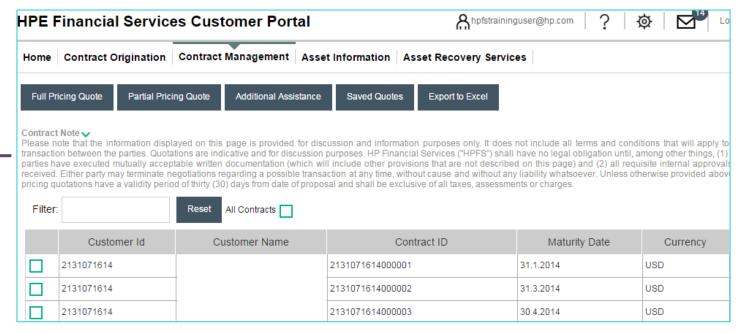


Invoices



End of Term decision (Buyout & Extend)

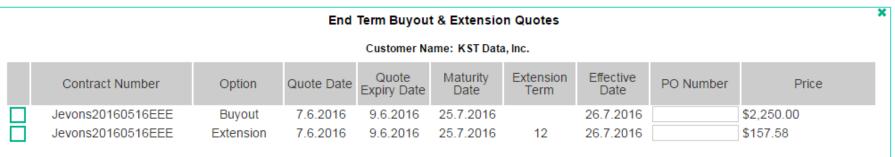
Automatic pricing & submission (selected customers)



Contract Management / Buyout & Extend

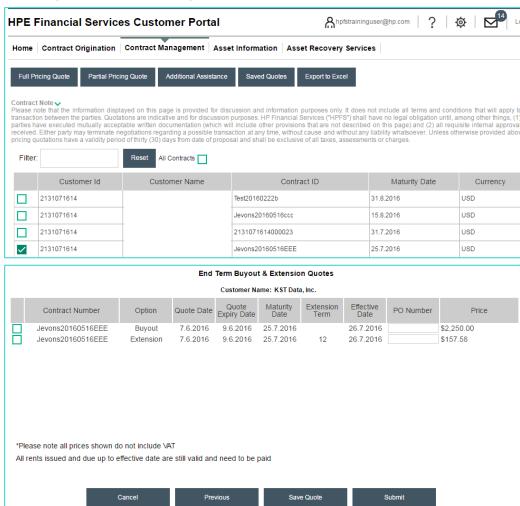
What can be done here?

- Compare EOT prices
- Request FULL or Partial quotes
- Make immediate decision for Buyout or Extend
- Save quotes for 30 days
- Provide EOT PO number



End of Term decision (Buyout & Extend)

Request for quote

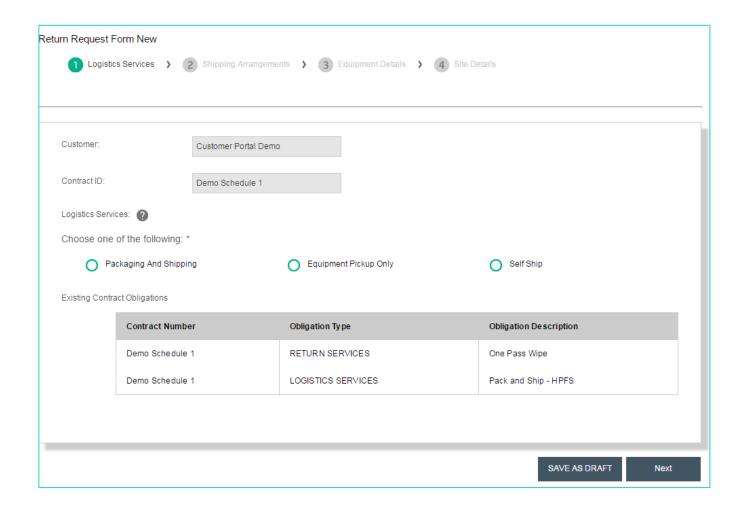


Contract Management / Buyout & Extend

What can be done here?

 Send FULL or Partial requests for buyout or extension quote.

End of Term (Returns)

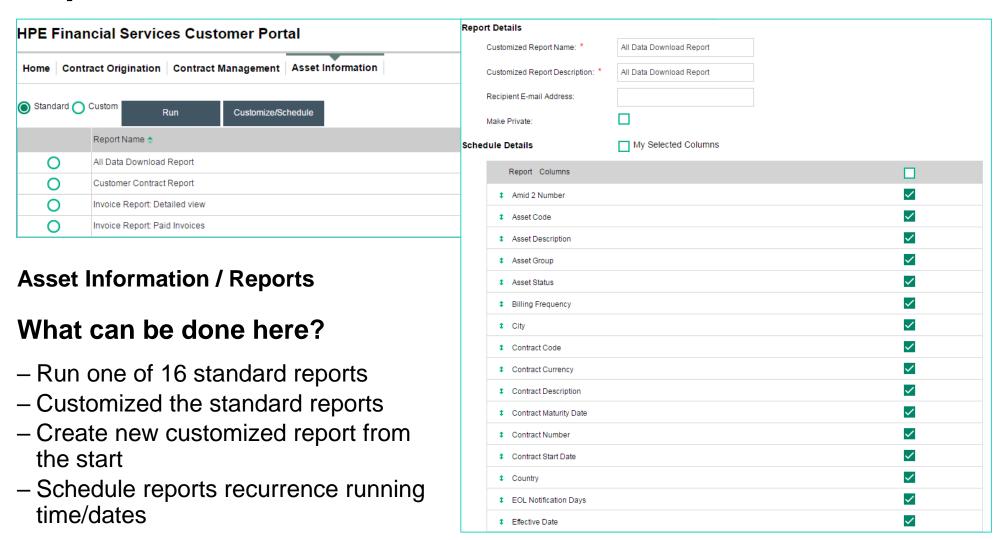


Contract Management / Returns

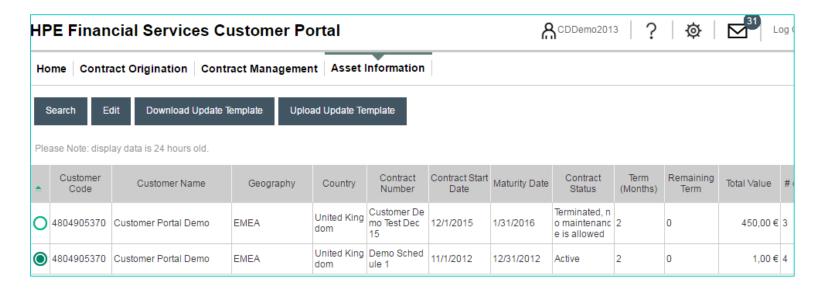
What can be done here?

- Send a request for a full or partial return
 - Packaging & Pick Up
 - Pick up only
 - Self ship
- Follow progress of a return has it happens
- Save drafts of return requests

Reports



Asset Maintenance





Asset Information / Asset Maintenance

What can be done here? Allows the Customer to modify non-Financial information

- -SN
- PO #
- Asset location
- Bill to location

Standard Reporting Elements Available Reporting Data Fields

- Customer Name
- Customer Code
- Invoice Number
- Payment Due Date
- Invoice Type
- Asset Description
- Serial Number
- Purchase Order #
- Schedule Description
- Rent
- Tax amount
- Total rent

- Acceptance Date
- Expiration Date
- Payment type
- Customer Defined data
- HPFS Asset Code
- Manufacturer Name
- Manufacturer Part Number
- Equipment type
- End of term notice
- Physical Location
- Schedule Number

- Supplier Name
- Supplier invoice#
- Equipment Cost
- Currency
- Billing Frequency
- Term
- Remaining Term
- HPFS Location Code
- Parent Asset ID
- Asset Status
- Effective Date